

Youngstown State at Valparaiso Thursday, January 14, 2010 - 7:05 p.m.

Men's Baskethall Contact: Aaron Leavitt Aaron.Leavitt@valpo.edu 219.464.6953 (phone) * 219.464.5762 (fax) 1009 Union Street * Valparaiso, IN * 46383 nvw.valpoathletics.com

2009-2010 CRUSADER SCHEDULE

DATE	OPPONENT	TIME	RESULT
Nov. 1	Indianapolis!	4 p.m.	L 88-83
Nov. 13	at Ball State	6 p.m.	L 88-78
Nov. 15	at #6/4 North Carolina	3 p.m.	L 88-77
Nov. 19	IU-South Bend	7:05 p.m.	W 78-56
Nov. 22	at #2/2 Michigan State #	11 a.m.	L 90-60
Nov. 27	at Georgia Southern #	6:30 p.m.	W 97-89
Nov. 28	vs. Troy#	2 p.m.	L 80-64
Nov. 29	vs. Arkansas-Fort Smith #	noon	W 86-74
Dec. 5	at #23/20 Butler *	6 p.m.	L 84-67
Dec. 9	at #5/5 Purdue	6 p.m.	L 86-62
Dec. 12	Toledo	2 p.m.	W 81-49
Dec. 19	Concordia (Wis.)	7:05 p.m.	W 83-57
Dec. 22	at IPFW	6 p.m.	L 75-72
Dec. 27	at Akron	1 p.m.	L 77-57
Dec. 31	Milwaukee *	7:05 p.m.	W 55-54
Jan. 2	Green Bay *	7:05 p.m.	L 64-58
Jan. 8	at Detroit *	6 p.m.	L 77-67
Jan. 10	at Wright State *	3 p.m.	L 59-57
Jan. 14	Youngstown State *	7:05 p.m.	
Jan. 16	Cleveland State *	1 p.m.	
Jan. 21	at UIC *	7 p.m.	
Jan. 23	at Loyola *	3 p.m.	
Jan. 29	at Milwaukee *	7 p.m.	
Jan. 31	at Green Bay *	1 p.m.	
Feb. 4	Wright State *	7:05 p.m.	
Feb. 6	Detroit *	1 p.m.	
Feb. 8	UIC *	7:05 p.m.	
Feb. 11	at Cleveland State *	6 p.m.	
Feb. 13	at Youngstown State *	6:05 p.m.	
Feb. 17	Loyola *	7:05 p.m.	
Feb. 20	at TBA (BracketBusters)	TBA	
Feb. 26	Butler *	8 p.m.	
Mar. 2-9	at Horizon League Championsh	ips	
1	All times Contro	.1	

All times Central.

Home games in bold and played at Athletics-Recreation Center. ! - indicates exhibition game

- at Legends Classic (Campus sites/Statesboro, Ga.)
* - indicates Horizon League game

2009-2010 CRUSADER ROSTER

# Name	Pos.	Ht.	Wt.	Yr.	Hometown/High School [Prev. School]
1 Michael Rogers	G	6'6"	215	Jr.	Kingston, Jamaica/Redemption [NY] Christian
3 Hrvoje Vucic	C	7'1"	220	Fr.	Split, Croatia/Faust Vrancic
4 Cory Johnson	F	6'7"	225	R-Jr.	Duluth, Minn./Duluth East (Iowa State)
5 Cameron Witt	F	6'9"	215	So.	Launceston, Tasmania, Australia/Launceston
10 Brandon McPherson	G	6'1"	210	R-Sr.	Indianapolis, Ind./Lawrence North
11 Nick Shelton	G	5'11"	150	So.	Frankenmuth, Mich./Frankenmuth
14 Howard Little	G	6'3"	205	Jr.	Chicago, Ill./Stoneridge [Calif.] School
15 Erik Buggs	G	5'10"	155	So.	Memphis, Tenn./Mitchell
20 Tommy Kurth	G	6'1"	175	Fr.	Osceola, Ind./Penn
23 Matt Kenney	G	6'3"	205	Fr.	Mooresville, Ind./Mooresville
32 Brandon Wood	G	6'2"	190	R-So.	Kokomo, Ind./Kokomo (Highland C.C./Southern III.)
33 Chris Halvorsen	F	6'8"	190	Fr.	St. Paul, Minn./Henry Sibley
42 Milos Milosevic	F	6'7"	235	So.	Bar, Montenegro/Oakmont [Calif.] H.S. (Yuba College)
45 Ryan Broekhoff	G	6'6"	185	Fr.	Frankston, Victoria, Australia/Australian Institute of Sport
20 Tommy Kurth 23 Matt Kenney 32 Brandon Wood 33 Chris Halvorsen 42 Milos Milosevic	G G G F	6'1" 6'3" 6'2" 6'8" 6'7" 6'6"	175 205 190 190 235	Fr. Fr. R-So. Fr. So. Fr.	Osceola, Ind./Penn Mooresville, Ind./Mooresville Kokomo, Ind./Kokomo (Highland C.C./Southem St. Paul, Minn./Henry Sibley Bar, Montenegro/Oakmont [Calif.] H.S. (Yuba Colleg

Head Coach: **Homer Drew** (William Jewell '66) - 21st season at Valpo (608-409 overall; 339-287 at Valpo)
Associate Head Coach: **Bryce Drew** (Valparaiso '98) - 5th season
Assistant Coaches: **Luke Gore** (Bethel [Tenn.] '01) - 8th season;

Chris Sparks (Valparaiso '00) - 3rd season

Student Assistant: **Jake Diebler** (Valparaiso '09) - 1st season

Graduate Assistant: Dan Hartfield (Green Bay '09) - 1st season

The Matchup: Valparaiso (6-11, 1-4 Horizon) looks to get back on the winning track in its return to the Athletics-Recreation Center on Thursday evening as the Crusaders host Youngstown State (7-8, 2-4 Horizon).

Last Time Out: Valparaiso held a 57-48 lead with 7:09 to play Sunday afternoon in Horizon League action in Dayton, Ohio, but Wright State scored the game's final 11 points, including a long jumper by Vaughn Duggins with 4.7 seconds to play, to steal a 59-57 victory from the Crusaders. Fifth-year senior Brandon McPherson scored five straight points for the Crusaders on a triple and a layup, the latter of which extended Valpo's lead to 57-49 with just over seven minutes remaining. But the Crusader offense would get just three shot attempts over the final seven minutes, missing them all while turning the ball over four times as well. Cory Johnson finished the game with 17 points while also pulling down a team-best nine rebounds, and Michael Rogers connected on four of his six attempts from behind the arc for a season-best 12 points.

Series History: A rivalry that dates back to when both teams were members of the Mid-Continent Conference, Valpo holds a 20-7 advantage in the all-time series, including wins in each of the four meetings since the Crusaders joined the Horizon League. Most recently, Valpo defeated the Penguins in its regular season finale at the ARC on Feb. 28, 2009, 67-59, rallying from a four-point halftime deficit thanks in large part to 62.5% shooting from the floor in the second half. Five Crusaders finished the game in double figures, led by 13 points from Howard Little. Urule Igbavboa, Michael Rogers and Cameron Witt each chipped in 12 points.

Following the Crusaders: Thursday's game, as always, can be heard live on the Valpo Sports Radio Network (WAKE, 1500 AM, Valparaiso; WEFM, 95.9 FM, Michigan City). Veteran broadcaster Todd Ickow returns for his 19th season on play-by-play for the Crusaders, while Valpo alumnus Andy Viano will handle the color commentary. Video for the game will be available through the Horizon League Network, while links for VSRN audio, video and live statistics can be found at www.valpoathletics.com.

SPORTS MEDIA RELATIONS

Requests to cover home games should be made through Aaron Leavitt, Associate Director of Sports Media Relations, by contacting 219-464-6953. Seating is available courtside at the ARC for working media. Media guides, game notes and statistics from both schools will be available to working media.

During the week, all player and coach interview requests should be directed to Aaron Leavitt. Media planning to attend practice should call ahead to Leavitt to confirm practice time. Game-day interviews prior to the match are not permitted. Coach Drew and requested players, as well as requested visiting personnel, will be available following the game.



Youngstown State at Valparaiso Thursday, January 14, 2010 - 7:05 p.m.

> Men's Basketball Contact: Aaron Leavitt Aaron.Leavitt@valpo.edu 219.464.6953 (phone) * 219.464.5762 (fax) 1009 Union Street * Valparaiso, IN * 46383 www.valpoathletics.com

HORIZON LEAGUE STANDINGS (as of Jan. 13)

_	(
TEAM	HL	OVR
Butler	5-0	12-4
Detroit	4-2	11-6
Green Bay	4-2	11-6
Wright State	4-2	11-6
Cleveland State	3-2	7-10
Milwaukee	2-3	10-7
Loyola	2-4	11-5
Youngstown State	2-4	7-8
Valparaiso	1-4	6-11
UIC	1-5	5-11

SCHEDULE

Thursday, January 14

*Cleveland State at Butler, 6 p.m.
*Detroit at Milwaukee, 7 p.m.
*Wright State at Green Bay, 7 p.m.
*Youngstown State at Valparaiso, 7:05 p.m.

Friday, January 15
*Loyola at UIC, 8 p.m.

Saturday, January 16
*Cleveland State at Valparaiso, 1 p.m.

*Youngstown State at Butler, 1 p.m. *Detroit at Green Bay, 7 p.m. *Wright State at Milwaukee, 7 p.m.

Tuesday, January 19

Green Bay at Houston Baptist, 7:30 p.m.

Thursday, January 21
*Butler at Loyola, 7 p.m.
*Valparaiso at UIC, 7 p.m.

Friday, January 22

*Green Bay at Cleveland State, 6 p.m. *Milwaukee at Youngstown State, 6 p.m. Back Home at the ARC: While Valpo dropped its last home game back on the 2nd to Green Bay, the Crusaders are 4-1 overall at the Athletics-Recreation Center this year, right in line with their home dominance in the recent past. Since the start of the 1993-1994 campaign, Valpo boasts a stellar 174-38 (.821) record at the ARC, and has finished above .500 on its home hardwood in each of those 16 seasons.

Change of Pace: The start of Horizon League play has brought a different style of play for the Crusaders to contend with. In non-league action, Valpo averaged over 70 possessions per game and scored 74.6 PPG while giving up 75.8 PPG. But in the Crusaders' five league games so far, they have averaged just 61.8 possessions per game. The lower number of possessions is a big part of the reason for the reduction in scoring for Valpo in league action, as the Crusaders are averaging just 60.8 PPG and giving up just 67.6 PPG within the league.

Hitting Shots from the Floor: The Crusaders lost a pair of close games at Detroit and at Wright State last week despite solid performances shooting the basketball, a trend for the Valpo team all season long. Valpo shot at a 51.0% clip (26-of-51) against the Titans, including 7-of-15 from behind the arc, and then went on to connect on 48.9% (22-of-45) of its shots at Wright State, including 9-of-18 from downtown. On the season, the Crusaders lead the Horizon League with a 46.7% field goal percentage and are second among league teams with a 38.8% 3-point percentage.

Turnovers Key: With fewer possessions, each one becomes that much more important, a theory which has played out in each of Valpo's Horizon League games. Against Milwaukee, the Crusaders forced 19 turnovers while committing just 15 and held a 24-13 edge in points off turnovers, with every point proving important in their one-point win. But in Valpo's four league losses, it has committed more turnovers than it has forced, averaging 16.0 turnovers/game while forcing just 11.0 turnovers/game. Most recently at Wright State, the Crusaders gave the ball up 19 times and forced just 12 turnovers, as the Raiders held a 16-7 edge in points off turnovers in their two-point win.

HORIZON LEAGUE STATISTICS (as of Jan. 13)

STATISTICS (as of Jan. 13)						
SCORING 1. Brandon Wood - Valpo 2. Rahmon Fletcher - UWGB 3. Gordon Hayward - Butler 4. Norris Cole - CSU 5. Cory Johnson - Valpo	PPG 19.0 17.0 16.8 16.3 16.1					
REBOUNDING 1. Andy Polka - Loyola 2. Eli Holman - Detroit 3. Gordon Hayward - Butler 4. Randy Berry - UWGB 5. Jeremy Buttell - UIC	RPG 9.4 9.0 8.9 7.0 6.9					
ASSISTS 1. Courtney Stanley - Loyola 2. Bryquis Perine - UWGB 3. Ricky Franklin - UWM 4. Norris Cole - CSU 5. Andy Polka - Loyola	APG 4.3 4.1 3.9 3.5 3.3					
FIELD GOAL PCT. 1. Eli Holman - Detroit 2. Cory Johnson - Valpo 3. Brandon Wood - Valpo 4. Vaughn Duggins - WSU 5. Cory Cooperwood - WSU	FG% .605 .583 .485 .485 .484					
THREE-POINT PCT. 1. Seth Evans - UWGB 2. Ja'Rob McCallum - UWM 3. Brandon Wood - Valpo 4. Vytas Sulskis - YSU 5. Marcus Thomas - Loyola	3PT% .500 .453 .451 .436 .431					
FREE THROW PCT. 1. Troy Tabler - WSU 2. Robo Kreps - UIC 3. Jeremy Montgomery - CSU 4. Gordon Hayward - Butler 5. Brandon McPherson - Valpo	FT% .915 .914 .884 .856 .850					


Division I Scoring Record: Since Valparaiso made its move to the Division I ranks in the late 1970's, the Crusaders have had a number of players who could fill up the scoring column. Names like Lubos Barton, David Redmon, Casey Schmidt, Tracy Gipson, Raitis Grafs, Dan Oppland and of course Bryce Drew reside atop the Crusaders' career points and points per game charts. None of them, however, have scored as many points in a single game as Brandon Wood did Nov. 27 at Georgia Southern. Wood connected on 13-of-18 from the floor, including three 3-pointers, and 10-of-12 from the foul line to score a Valpo Division I record 39 points, also setting a new Legends Classic single-game scoring mark.

Tri-Captains: Head coach Homer Drew has appointed a trio of Crusaders to serve as captains for the 2009-2010 season. Fifth-year senior Brandon McPherson, redshirt-junior Cory Johnson and junior Howard Little will represent the Crusaders in that capacity this year. For McPherson, it is the fourth straight season he has been tabbed a captain.

HEAD COACH HOMER DREW

Dr. Homer Drew has built a championship legacy at Valpo and developed a program considered by many to be among the best at the NCAA Division I mid-major level. One of the longest-tenured head coaches in the country, the 2009-2010 season marks the seventh season in Drew's second stint at the helm of the Crusader program, and 21st season at Valpo overall.

Drew ranks seventh among active Division I head coaches in career victories with 602 wins; a number which places him 32nd all-time among coaches with at least 10 years of Division I coaching experience. Drew surpassed the 600-win milestone for his career during the 2008-09 campaign with a 71-47 victory over Loyola on Feb. 13, 2009. He also coached his 1,000th game overall as a head coach in Valpo's Horizon League Championship matchup with Wright State last year.



Youngstown State at Valparaiso Thursday, January 14, 2010 - 7:05 p.m.

Men's Basketball Contact: Aaron Leavitt Aaron.Leavitt@valpo.edu 219.464.6953 (phone) * 219.464.5762 (fax) 1009 Union Street * Valparaiso, IN * 46383 www.valpoathletics.com

CRUSADER ALL-TIME LEADERS POINTS

NAME	YEARS	POINT
Bryce Drew	1994-98	2,142
Tracy Gipson	1989-93	1,785
Dan Oppland	2002-06	1,780
Lubos Barton	1998-02	1,675
Raitis Grafs	1999-03	1,621
Bruce Lindner	1967-70	1,539
Dick Jones	1965-68	1,520
Harry Bell	1984-88	1,508
David Redmon	1992-95	1,470
Jim Ford	1985-89	1,436
John Wolfenberg	1970-73	1,430
Jeff Simmons	1978-82	1,395
Mike Jones	1986-90	1,378
Milo Stovall	1998-02	1,345
Chuck Kriston	1960-63	1,287
Darryl Ashby	1974-78	1,247
Lance Barker	1991-95	1,196
Scott Anselm	1985-89	1,195
Vern Curtis	1964-67	1,190
Urule Igbavboa	2005-pres.	1,182
	Bryce Drew Tracy Gipson Dan Oppland Lubos Barton Raitis Grafs Bruce Lindner Dick Jones Harry Bell	Bryce Drew 1994-98 Tracy Gipson 1989-93 Dan Oppland 2002-06 Lubos Barton 1998-02 Raitis Grafs 1999-03 Bruce Lindner 1967-70 Dick Jones 1965-68 Harry Bell 1984-88 David Redmon 1992-95 Jim Ford 1985-89 John Wolfenberg 1970-73 Jeff Simmons 1978-82 Mike Jones 1986-90 Milo Stovall 1998-02 Chuck Kriston 1960-63 Darryl Ashby 1974-78 Lance Barker 1991-95 Scott Anselm 1985-89 Vern Curtis 1964-67

REBOUNDS

	NAME	YEARS	BOARD
1.	Chris Ensminger	1992-96	910
2.	Raitis Grafs	1999-03	841
3.	Dan Oppland	2002-06	782
4.	Lubos Barton	1998-02	753
5.	Urule Igbavboa	2005-09	706
6.	Joaquim Gomes	2000-04	704
7.	John Wolfenberg	1970-73	702
8.	Jeff Simmons	1978-82	681
9.	Darryl Ashby	1974-78	662
10.	Harry Bell	1984-88	647
11.	Jim Ford	1985-89	641
12.	Ken Rakow	1964-67	622
13.	Wally Schultz	1970-73	584
14.	Bill Jenkins	1994-98	574
15.	Zoran Viskovic	1996-99	551
16.	Joel Oberman	1971-75	546
	Jon Robisch	1961-64	546
18.	Jim Stueve	1982-86	545
19.	Donald Bielke	1951-53	521
	Max Kipfer	1975-79	521

STEALS

	3. Ali Berdiel 2001-06 176 4. Scott Anselm 1985-89 174 5. Milo Stovall 1998-02 165 6. John McIlvain 1980-84 157 7. Jamie Sykes 1993-98 150 8. Raitis Grafs 1999-03 142 9. Tracy Gipson 1989-93 138					
	NAME	YEARS	STEALS			
1.	Lubos Barton	1998-02	190			
2.	Bryce Drew	1994-98	186			
3.	Ali Berdiel	2001-06	176			
4.	Scott Anselm	1985-89	174			
5.	Milo Stovall	1998-02	165			
6.	John McIlvain	1980-84	157			
7.	Jamie Sykes	1993-98	150			
8.	Raitis Grafs	1999-03	142			
9.	Tracy Gipson	1989-93	138			
10.	Jake Diebler	2005-pres.	130			

Johnson Has Big Weekend: Redshirt junior forward Cory Johnson stood out for the Crusaders last weekend in their pair of road games. In front of a national TV audience on ESPNU, Johnson poured in a career-best 31 points at Detroit, going 10-of-16 from the floor and 8-of-10 from the free throw line. He then registered team highs of 17 points and nine rebounds in Sunday's game at Wright State. On the year, Johnson ranks fifth in the league in scoring (16.1 PPG), seventh in rebounding (6.2 RPG) and second in field goal percentage (.583).

Another Deep Threat: Johnson was just 0-of-4 from behind the 3-point line in Valpo's first 15 games of the season, but showed his touch from downtown last weekend, connecting on all three of his 3-point attempts at Detroit before going 2-of-2 from deep at Wright State. His long-range ability adds another threat to a Crusader squad that leads the Horizon League in league-only games, hitting at 42.5% from behind the arc.

Wood Scores in Bunches...: Redshirt sophomore guard Brandon Wood has proven to be among the most prolific scorers the Crusaders have seen in their D-I history, scoring 30 or more points twice already to join Bryce Drew and Dan Oppland as the only players in the last 15 years to score 30 multiple times in a career. Wood, who currently paces the Horizon League with 19.0 points/game and also ranks third in the league in field goal percentage (.485) and 3-point percentage (.451), also has reached at least 20 points on six other occasions, including a game-high 22 points in Valpo's thrilling Horizon League win over Milwaukee.

...and Rebounds as Well: Not to be overlooked, the redshirt sophomore has also been a force on the glass in recent games. Over the last nine outings, Wood has pulled down a team-best 5.7 rebounds/game and has corraled at least five caroms in eight of those games. Overall, Wood is second on the team this season with 4.9 rebounds/game.

Rogers Hits From Downtown: The Crusaders hit 9-of-18 shots from 3-point range last time out at Wright State, thanks in large part to the effort of junior guard Michael Rogers, who set a new season-high with four made triples as he went 4-of-6 from behind the arc. The four trifectas was just one off of his career best, also posted against Wright State during his freshman campaign. On the year, Rogers is among the league's top-ten 3-point shooters, hitting at a 40.9% clip, and has improved to 52.9% from deep in league-only games.

Quickly: The Crusaders gave up just 12 points in the paint Sunday to Wright State after entering the game allowing 27.5 PPG in the paint ... despite tallying six turnovers Sunday, freshman guard Matt Kenney still leads Valpo with a 2.67 assist/turnover ratio on the season ... Valpo was outrebounded by Wright State, 32-31, and has now been outrebounded in all five league games to date ... the Crusaders are only averaging two rebounds/game less (30.8-32.8) than their opponents in league play, however ... Rogers hit 500 career points with his first triple against the Raiders ... fifth-year senior guard Brandon McPherson is just 28 points shy of reaching the 1,000 point milestone.

CRUSADER ALL-TIME LEADERS ASSISTS

	NAME	YEARS	ASTS
1.	Bryce Drew	1994-98	626
2.	John McIlvain	1980-84	582
3.	Ali Berdiel	2001-06	507
4.	Jarryd Loyd	2004-08	405
5.	Todd Smith	1985-89	368
6.	Scott Anselm	1985-89	360
	Lubos Barton	1998-02	360
8.	Jamie Sykes	1993-98	359
9.	Rob Cavanaugh	1990-94	329
10.	Tracy Gipson	1989-93	316
11.	Milo Stovall	1998-02	295
12.	Jared Nuness	1997-02	290
13.	Tim Hostetler	1974-78	284
14.	Greg Tonagel	1998-04	280
15.	Brandon McPherson	2005-pres.	258
16.	Ron Howard	2003-06	247
17.	Jake Diebler	2005-09	225
18.	Mike Jones	1986-90	217
19.	Darryl Ashby	1974-78	201
20.	Randy Okrzesik	1980-82	200

FIELD GOAL PCT.


	NAME	YEARS	FG%
1.	Zoran Viskovic	1996-99	59.5%
2.	Ivan Vujic	1998-00	56.3%
3.	Raitis Grafs	1999-03	55.7%
4.	Urule Igbavboa	2005-pres.	53.6%
5.	Chris Ensminger	1992-96	52.3%
6.	Morris Smith*	1979-81	52.2%
7.	Dan Oppland	2002-06	51.7%
8.	Jeff Simmons	1978-82	51.5%
9.	Bill Jenkins	1994-98	50.4%
10.	Anthony Allison	1994-96	50.1%
	Minimum 500	field goal attembi	'c

Minimum 500 field goal attempt.

* - Failed to meet min. attempts requirement, but retains position when given minimum

THREE-POINT PCT.

	NAME	YEARS	3PT%
1.	Samuel Haanpää	2006-08	44.5%
2.	Bryce Drew	1994-98	43.5%
	Shawn Huff	2004-08	43.5%
4.	Lance Barker	1991-95	42.8%
5.	Seth Colclasure	2002-06	42.6%
6.	Rob Cavanaugh	1990-94	42.3%
7.	Brandon McPherson	2005-pres.	41.0%
	Casey Schmidt	1992-94	41.0%
9.	Mike Jones	1986-90	40.9%
10.	Scott Anselm	1985-89	39.1%
	Minimum 150	careon attempts	



Youngstown State at Valparaiso Thursday, January 14, 2010 - 7:05 p.m.

Men's Basketball Contact: Aaron Leavitt Aaron.Leavitt@valpo.edu 219.464.6953 (phone) * 219.464.5762 (fax) 1009 Union Street * Valparaiso, IN * 46383 www.valpoathletics.com

TEAM COMPARISON

I LAW CO	IVITAL	
	VALPO	YSU
Record	6-11	7-8
Points Scored	70.5	68.1
Points Allowed	73.4	66.9
First Half Pts.	33.3	29.9
Second Half Pts.	37.2	38.1
FG%	46.7%	43.3%
Opp. FG%	46.7%	43.3%
3-pt. %	38.8%	31.8%
Opp. 3-pt. %	37.1%	32.5%
Free Throw %	70.2%	68.6%
Total Rebounds	30.8	33.4
Offensive Rebs.	9.6	10.8
Reb. Margin	-1.9	+0.0
Assists	14.8	13.2
Turnovers	14.8	12.9
TO Forced	14.3	15.3
Steals	7.7	6.1
Blocks	1.9	3.6
Fouls	20.2	20.7
Home Attendance	e 2,664	2,137

			C.	HIVIA	6	1-G <i>F</i>	- IVI					
OPPONENT	DATE	SCORE	W/L	FG-FGA	PCT	3FG-FGA	PCT	FT-FTA	PCT	REB	ASST	TO
at Ball State	11/13	88-78	L	27-63	.429	7-22	.318	17-24	.708	29	18	9
at #6/4 UNC	11/15	88-77	L	29-67	.433	12-27	.444	7-10	.700	23	14	9
IU-South Bend	11/19	78-56	W	26-51	.510	7-19	.368	19-29	.655	38	13	19
at #2/2 Mich. St.	11/22	90-60	L	21-64	.328	4-23	.174	14-21	.667	31	12	9
at Georgia Southern	11/27	97-89	W	31-55	.564	9-17	.529	26-32	.813	34	23	19
vs. Troy	11/28	80-64	L	23-60	.383	9-27	.333	9-13	.692	31	16	14
vs. ArkFort Smitl	h 11/29	86-74	W	35-60	.583	8-17	.471	8-14	.571	34	24	11
at #23/20 Butler *	12/5	84-67	L	24-45	.533	7-15	.467	12-15	.800	20	14	15
at #5/5 Purdue	12/9	86-62	L	19-45	.422	5-18	.278	19-24	.792	28	9	18
Toledo	12/12	81-49	W	31-59	.525	12-23	.522	7-13	.538	34	18	9
Concordia	12/19	83-57	W	33-62	.532	8-19	.421	9-15	.600	45	27	19
at IPFW	12/22	75-72	L	25-50	.500	5-17	.294	17-27	.630	36	9	18
at Akron	12/27	77-57	L	18-40	.450	6-16	.375	15-21	.714	22	5	18
Milwaukee *	12/31	55-54	W	20-51	.392	7-15	.467	8-10	.800	31	10	15
Green Bay *	1/2	64-58	L	18-48	.375	4-17	.235	18-23	.783	31	10	13
at Detroit *	1/8	77-67	L	26-51	.510	7-15	.467	8-11	.727	26	14	17
at Wright St. *	1/10	59-57	L	22-45	.489	9-18	.500	4-7	.571	31	15	19

CAME-BY-GAME

2009-10 TEAM MILESTONES

Most points 97, at Georgia Southern Fewest points 55, Milwaukee Most points allowed 90, at Michigan St. Fewest points allowed 49, Toledo Highest FG percentage .583, vs. Ark.-Fort Smith Lowest FG percentage .328, at Michigan St. Highest opponent FG percentage .578, at Ball St. Lowest opponent FG percentage .310, Concordia Most three-pointers made 12, twice Most three-pointers attempted 27, twice 11, vs. Ark.-Fort Smith Most three-point makes allowed 1, Toledo Fewest three-point makes allowed Most free throws made 26, at Georgia Southern Most free throws attempted 32, at Georgia Southern Most free throw makes allowed 32, at Ball St. Fewest free throw makes allowed 7, Milwaukee Most rebounds 45, Concordia Most offensive rebounds 16, Concordia Fewest rebounds 20, at Butler Most rebounds allowed 45, at Michigan St. Fewest rebounds allowed 21, at Butler Most assists 27, Concordia Fewest assists 5, at Akron 19, four times Most turnovers Fewest turnovers 9, four times Most turnovers forced 20, at Georgia Southern Fewest opponent turnovers 9, twice Most fouls 30, at Ball St. Fewest fouls 14, three times

2009-10 INDIVIDUAL MILESTONES

39, Wood at Georgia Southern Most points, game Most points, half 21, Wood at Georgia Southern (1st) Highest FG% (min. 5 att.) .800, Kenney Milwaukee 1.000, Johnson at Detroit Highest 3PT% (min. 3 att.) Highest FT% (min. 4 att.) 1.000, seven times (M.R. Wood Green Bay) Most rebounds 12, Johnson IUSB Most assists 7, Kenney vs. Ark.-Fort Smith 7, Johnson at IPFW Most turnovers 5, Johnson at Purdue Most steals Most blocks 3, Johnson vs. Ark.-Fort Smith 37, twice (M.R. Johnson at Detroit) Most minutes played

VALPO'S RECORD WHEN...

Shooting better than opp.	5-2
Shooting worse than opp.	1-8
Leading at halftime	5-2
Trailing at halftime	1-9
Outrebounding opp.	4-1
Outrebounded by opp.	2-10
Scoring 75+ points	5-2
Scoring 70-74 points	0-1
Scoring 60-69 points	0-5
Scoring less than 60	1-3
Committing more TOs	4-8
Committing fewer TOs	2-3
Game decided by 5 or less pts.	1-2
Game decided by 6-10 pts.	1-3
Game decided by 11-15 pts.	1-1
Game decided by 15+ pts.	3-5
Making more threes than opp.	2-6



Thursday, January 14, 2010 - 7:05 p.m.

Men's Basketball Contact: Aaron Leavitt Aaron.Leavitt@valpo.edu 219.464.6953 (phone) * 219.464.5762 (fax) 1009 Union Street * Valparaiso, IN * 46383 www.valpoathletics.com



#1 **MICHAEL** ROGERS

Guard * Junior * 6'6" Kingston, Jamaica/ Redemption [N.Y.] Christian

- Has appeared in all 17 games this season, making seven starts
- Surpassed 500-point milestone for his career with a quartet of 3-pointers last time out at Wright St., matching season high with 12 points
- Played season-high 34 minutes in start 12/31 vs. Milwaukee, scoring eight points
- Came off bench with 11 points, five rebounds and season-high three assists 12/19 vs. Concordia
- Scored nine points on a trio of 3-pointers 12/12 against Toledo
- Connected on three trifectas en route to 12 points 12/5 at #23/20 Butler
- Matched career best with four free throws made 11/27 at Georgia Southern

					wwn	vaipoainie.	encs.com							
Opponent	Date	GS	Min	FG-FGA	3FG-FGA	FT-FTA	O-D	REB	PF	Α	ТО	Blk	StI	Pts
at Ball St.	11/13	*	12	2-3	0-0	2-2	0-2	2	0	1	0	0	1	6
at #6/4 UNC	11/15	*	20	0-3	0-3	0-0	0-1	1	1	2	0	0	2	0
IU-South Bend	11/19		20	1-5	1-4	1-2	2-4	6	0	0	2	0	0	4
at #2/2 MSU	11/22	*	22	2-7	0-4	0-0	3-1	4	1	1	2	0	0	4
at Ga. Southern	11/27		14	1-2	1-1	4-4	0-1	1	0	0	2	0	1	7
vs. Troy	11/28		10	0-2	0-2	0-0	0-0	0	0	0	1	0	3	0
vs. ArkFort Smith	11/29		14	4-4	1-1	0-0	0-1	1	1	1	1	0	0	9
at #23/20 Butler	12/5		25	4-6	3-4	1-2	1-1	2	2	2	1	1	0	12
at #5/5 Purdue	12/9		16	3-6	1-3	0-0	0-2	2	3	1	2	0	0	7
Toledo	12/12		15	3-6	3-4	0-0	2-1	3	0	1	0	0	1	9
Concordia (Wis.)	12/19		21	4-8	2-4	1-2	2-3	5	2	3	2	0	1	11
at IPFW	12/22		10	1-1	0-0	0-0	1-0	1	4	0	1	1	0	2
at Akron	12/27		15	0-2	0-1	1-2	0-1	1	2	1	1	0	0	1
Milwaukee	12/31	*	34	4-10	0-2	0-0	0-2	2	2	1	3	0	1	8
Green Bay	1/2	*	28	1-4	1-3	0-0	0-1	1	3	1	1	0	0	3
at Detroit	1/8	*	32	2-6	1-2	0-0	1-2	3	3	1	3	0	0	5
at Wright St.	1/10	*	24	4-7	4-6	0-0	1-0	1	1	0	3	0	0	12
2009-2010		17-7	332	36-82	18-44	10-14	13-23		25	16	25	2	10	100
Pct./Per Game			19.5	.439	.409	.714		2.1		0.9				5.9
CAREER		70.40	4070	404 400	CF 40C	FC 0F	00.400	007	440	70	407	_		500
CAREER		79-42		194-439	65-196	56-85	89-198		112	72	107	9	53	509
Pct./Per Game			21.2	.442	.332	.659		3.6		0.9				6.4

Season Highs

Points 12, twice (M.R. 1/10/10) Rebounds 6, IUSB (11/19/09) Assists 4, five times (M.R. 1/10/10) FG Made 3Pt Made 4. at Wright St. (1/10/10) FT Made 4, at Georgia Southern (11/27/09)

Career Highs

23, Marian (11/15/08) Points 15, Wright St. (1/10/09) Rebounds 6, Green Bay (1/24/09) Assists FG Made 11, Marian (11/15/08) 3Pt Made 5, Wright St. (3/1/08) 4, four times (M.R. 11/27/09) FT Made



CORY JOHNSON

Forward * Sr./Jr. * 6'7" **Duluth, Minn/Duluth East** [lowa State]

- Only Crusader to start all 17 games this year
- Ranks among league's best in scoring (16.1, 5th), rebounding (6.2, 7th) and field goal pct. (.583, 2nd)
- Has scored in double figures 15 times, including 20 or more points on five occasions
- Paced Crusaders in rebounding in ten games
- Hit 7-of-9 from the floor, including two triples, while leading Crusaders with 17 points and nine rebounds last time out at Wright State
- Hit first three 3-pointers of season in 10-of-16 effort en route to career-best 31 points 1/8 at Detroit
- Scored 26 points on 12-of-16 shooting 11/29 vs. Arkansas-Fort Smith
- Recorded double-double with 16 points and 12 rebounds 11/19 against IU-South Bend

	D	00		FO FO 4	250 504	ET ETA	0.0	DED	D.F.		т.	DII	041	Dr.
Opponent	Date	GS		FG-FGA	3FG-FGA		O-D	REB	PF	Α	TO	Blk	Stl	Pts
at Ball St.	11/13	*	35	9-14	0-1	3-8	4-5	9	2	0	2	0	3	21
at #6/4 UNC	11/15	*	29	3-11	0-1	1-1	3-2	5	4	4	3	0	1	7
IU-South Bend	11/19	*	34	6-9	0-0	4-6	4-8	12	2	1	1	2	2	16
at #2/2 MSU	11/22	*	30	6-14	0-1	4-9	1-1	2	1	1	2	0	0	16
at Ga. Southern	11/27	*	16	4-9	0-0	6-7	3-2	5	5	2	2	0	0	14
vs. Troy	11/28	*	23	4-10	0-0	3-4	5-3	8	1	0	1	1	0	11
vs. ArkFort Smith	11/29	*	34	12-16	0-0	2-5	4-5	9	2	2	3	3	0	26
at #23/20 Butler	12/5	*	27	6-8	0-0	5-5	1-4	5	4	2	2	0	0	17
at #5/5 Purdue	12/9	*	27	3-7	0-1	5-6	2-2	4	4	2	2	0	5	11
Toledo	12/12	*	26	7-10	0-0	1-3	3-6	9	1	1	0	1	3	15
Concordia (Wis.)	12/19	*	21	9-13	0-0	2-2	2-3	5	0	1	2	2	2	20
at IPFW	12/22	*	34	7-9	0-0	8-13	4-4	8	4	0	7	0	1	22
at Akron	12/27	*	27	4-6	0-0	3-4	0-2	2	2	0	3	0	1	11
Milwaukee	12/31	*	29	2-8	0-0	1-1	0-5	5	3	0	2	0	2	5
Green Bay	1/2	*	28	3-6	0-0	8-9	1-2	3	5	0	3	1	0	14
at Detroit	1/8	*	37	10-16	3-3	8-10	3-2	5	2	2	1	1	1	31
at Wright St.	1/10	*	33	7-9	2-2	1-3	3-6	9	2	1	5	1	1	17
2009-2010 Pct./Per Game		17-17	490 28.8	102-175 .583	5-9 .556	65-96 .677	43-62	105 6.2	44	19 1.1	41	12	22	274 16.1

Season Highs

Points Rebounds 12, IUSB (11/19/09) 4, at North Carolina (11/15/09) Assists FG Made 12, vs. Ark.-Fort Smith (11/29/09) 3Pt Made 3, at Detroit (1/8/10) FT Made 8, three times (M.R. 1/8/10)

Career Highs (at Valpo)

31, at Detroit (1/8/10) Rebounds 12, IUSB (11/19/09) 4, at North Carolina (11/15/09) Assists FG Made 12, vs. Ark.-Fort Smith (11/29/09) 3Pt Made 3, at Detroit (1/8/10) FT Made 8, three times (M.R. 1/8/10)



Youngstown State at Valparaiso Thursday, January 14, 2010 - 7:05 p.m.

Men's Basketball Contact: Aaron Leavitt
Aaron.Leavitt@valpo.edu
219.464.6953 (phone) * 219.464.5762 (fax)
1009 Union Street * Valparaiso, IN * 46383
www.valboathletics.com



#5 CAMERON WITT

Forward * Sophomore * 6'9" Launceston, Tasmania, Australia/Launceston

- Has appeared in 15 of Valpo's 17 games this year Saw 14 minutes of action 1/2 against Green Bay,
- Saw 14 minutes of action 1/2 against Green Bay going for four points and four rebounds
- Played key 11 minutes in first half 12/31 against Milwaukee, tying for team-high honors and setting a season high with five rebounds
- Made first start of season 12/27 at Akron
- Posted season-best six points 11/28 vs. Troy
- Saw a season-high 19 minutes of action 11/15 at #6/4 North Carolina
- Matched career best with four assists against the Tar Heels

Ī	Opponent	Date	GS	Min	FG-FGA	3FG-FGA	FT-FTA	O-D	REB	PF	Α	ТО	Blk	Stl	Pts
	at Ball St.	11/13		11	0-2	0-1	0-0	0-1	1	4	1	0	0	0	0
	at #6/4 UNC	11/15		19	0-3	0-0	0-0	0-1	1	3	4	1	1	0	0
	IU-South Bend	11/19		2	0-0	0-0	0-0	0-0	0	2	0	2	0	0	0
	at #2/2 MSU	11/22		7	0-2	0-0	0-0	0-0	0	3	0	0	0	0	0
	at Ga. Southern	11/27		13	1-4	0-0	0-0	0-1	1	4	1	1	0	1	2
	vs. Troy	11/28		14	3-6	0-0	0-0	0-3	3	5	2	3	0	0	6
	vs. ArkFort Smith	11/29		2	1-2	0-0	0-0	0-0	0	1	0	0	0	0	2
	at #23/20 Butler	12/5					Di	d Not P	lay						
J	at #5/5 Purdue	12/9		11	0-0	0-0	0-0	1-1	2	1	0	2	0	0	0
1	Toledo	12/12		14	1-3	0-0	0-0	0-2	2	4	1	1	1	0	2
	Concordia (Wis.)	12/19		9	1-3	0-0	0-0	1-1	2	4	0	2	0	0	2
	at IPFW	12/22		1	0-0	0-0	0-0	0-1	1	0	0	0	0	0	0
	at Akron	12/27	*	13	0-1	0-0	0-0	0-1	1	5	0	1	0	0	0
	Milwaukee	12/31		11	1-2	0-0	0-0	3-2	5	1	0	2	1	0	2
	Green Bay	1/2		15	2-4	0-0	0-1	1-3	4	1	0	1	0	0	4
	at Detroit	1/8					Di	d Not P	lay						
,	at Wright St.	1/10		5	0-0	0-0	0-0	0-1	1	0	0	0	0	0	0
.	2009-2010		15-1	147	10-32	0-1	0-1	6-18	24	38	9	16	3	1	20
	Pct./Per Game			9.8	.313	.000	.000		1.6		0.6				1.3
	CAREER		46-10	563	73-166	3-21	16-33	31-49		103	24	51	16	4	165
	Pct./Per Game			12.2	.440	.143	.485		1.7		0.5				3.6

Points Rebounds Assists FG Made 3Pt Made FT Made

Season Highs

Career Highs

Points
Rebounds
Assists
4
FG Made
3Pt Made
1, the

16, Marian (11/15/08) 7, twice (M.R. 2/18/09) 4, twice (M.R. 11/15/09) 8, Marian (11/15/08) 1, three times (M.R. 2/7/09) 3, twice (M.R. 2/21/09)



#10 BRANDON McPHERSON

Guard * 5th/Sr. * 6'1" Indianapolis, Ind./ Lawrence North

- Has appeared in all 17 games this year, making 11 starts
- Fifth-year senior is just 28 points shy of becoming the 29th player at Valpo to reach 1,000 career points
- Currently ranks fifth in league in free throw percentage (.850) and sixth in 3-point percentage (.415)
- Just two trifectas shy of Valpo's all-time top-ten in 3-pointers made; tied for seventh in career 3-point percentage (.410)
- Leads team in assists with 2.5/game; 258 career assists ranks 15th in Crusader history
- Has scored in double figures six times on the year
- Came up with steal and game-winning basket in final seconds 12/31 against Milwaukee
- Set a new career high with 25 points 11/19 against IU-South Bend, including five 3-pointers

	Opponent	Date	GS		FG-FGA	3FG-FGA			REB	PF	Α	ТО	Blk	Stl	Pts
	at Ball St.	11/13		29	2-7	1-4	6-7	1-2	3	2	6	1	0	0	11
	at #6/4 UNC	11/15		31	7-14	4-6	2-2	0-2	2	4	0	1	0	1	20
	IU-South Bend	11/19		28	7-9	5-6	6-8	0-1	1	3	2	4	0	1	25
	at #2/2 MSU	11/22		28	3-10	2-5	1-2	0-2	2	4	3	1	0	0	9
	at Ga. Southern	11/27		33	3-7	2-3	2-2	1-2	3	4	6	4	0	2	10
	vs. Troy	11/28		20	2-5	2-5	0-0	0-1	1	1	3	2	0	1	6
	vs. ArkFort Smith	11/29		31	6-12	4-8	2-2	0-2	2	2	4	2	0	1	18
	at #23/20 Butler	12/5	*	31	2-6	0-1	2-2	2-0	2	1	3	4	0	2	6
	at #5/5 Purdue	12/9		25	1-2	0-1	2-2	0-0	0	2	1	1	0	0	4
	Toledo	12/12	*	24	5-13	3-8	2-2	0-1	1	3	3	1	0	0	15
	Concordia (Wis.)	12/19	*	23	3-8	1-3	1-2	0-5	5	4	1	0	1	0	8
	at IPFW	12/22	*	31	3-10	0-3	2-2	0-1	1	5	2	3	0	0	8
	at Akron	12/27		23	2-4	1-3	3-3	0-2	2	1	0	2	0	0	8
	Milwaukee	12/31		21	1-5	0-1	1-2	0-0	0	2	3	1	1	1	3
	Green Bay	1/2		20	2-6	1-3	2-2	0-1	1	3	4	1	0	0	7
	at Detroit	1/8		21	1-5	0-3	0-0	0-0	0	3	1	3	0	0	2
;	at Wright St.	1/10	*	26	3-6	1-2	0-0	0-1	1	4	1	2	0	0	7
	2009-2010		17-11	445	53-126	27-65	34-40	4-23	27	48	43	33	2	9	167
	Pct./Per Game			26.2	.411	.415	.850		1.6		2.5				9.8
	CAREER		114-69	2683	333-718	132-322	174-224	42-182	2224	258	258	175	12	53	972
.	Pct./Per Game			23.5	.464	.410	.777		2.0		2.3				8.5

 Season Highs

 Points
 25, IUSB (11/19/09)

 Rebounds
 5, Concordia (12/19/09)

 Assists
 6, twice (M.R. 11/27/09)


 FG Made
 7, twice (M.R. 11/19/09)

 3Pt Made
 5, IUSB (11/19/09)

 FT Made
 6, twice (M.R. 11/19/09)

Career Highs

Points 25, IUSB (11/19/09)
Rebounds 6, twice (M.R. 2/1/07)
Assists 9, Marquette (11/27/06)
FG Made 8, at Evansville (12/5/06)
3Pt Made 5, three times (M.R. 11/19/09)
FT Made 8, twice (M.R. 12/23/06)



Youngstown State at Valparaiso Thursday, January 14, 2010 - 7:05 p.m.

> Men's Basketball Contact: Aaron Leavitt Aaron.Leavitt@valpo.edu 219.464.6953 (phone) * 219.464.5762 (fax) 1009 Union Street * Valparaiso, IN * 46383 www.valpoathletics.com



#14 HOWARD LITTLE

Guard * Junior * 6'3" Chicago, III./Stoneridge [Calif.] School

- Has started 12 of Valpo's 17 games this season, including eight of the last nine
- Leads Crusaders in steals (1.5/game); ranks third on squad in rebounding (4.2/game)
- Has scored in double figures five times on the year
- Paced Valpo and tied season high with seven re-
- Posted ten points, five rebounds (including four offensive) and three steals 1/2 against Green Bay
- Scored a season-high 14 points 12/5 at #23/20 Butler, going 6-of-10 from the floor
- Pulled down seven rebounds 12/22 at IPFW

						11 11 11	.unpounsi	2203.00772							
ī	Opponent	Date	GS	Min	FG-FGA	3FG-FGA	FT-FTA	O-D	REB	PF	Α	то	Blk	Stl	Pts
	at Ball St.	11/13	*	20	4-6	2-3	0-0	1-2	3	5	0	1	1	2	10
	at #6/4 UNC	11/15	*	15	1-6	0-2	0-0	1-3	4	3	0	1	0	1	2
	IU-South Bend	11/19	*	31	5-9	0-2	1-3	1-3	4	2	2	0	1	2	11
	at #2/2 MSU	11/22	*	26	1-4	0-1	0-0	5-1	6	1	3	0	0	3	2
	at Ga. Southern	11/27		24	2-3	0-0	2-3	1-3	4	3	4	2	0	4	6
	vs. Troy	11/28		13	1-6	0-2	0-0	0-2	2	0	0	1	0	1	2
	vs. ArkFort Smith	11/29		30	3-7	2-2	2-2	3-2	5	4	3	1	0	2	10
	at #23/20 Butler	12/5		31	6-10	0-3	2-4	0-2	2	1	3	1	0	1	14
	at #5/5 Purdue	12/9	*	25	0-3	0-2	1-2	0-3	3	4	0	3	0	1	1
	Toledo	12/12	*	24	2-5	1-2	0-0	0-3	3	1	0	0	0	1	5
	Concordia (Wis.)	12/19	*	24	1-4	0-2	0-1	4-2	6	2	5	3	1	0	2
	at IPFW	12/22	*	26	2-5	0-1	1-2	1-6	7	5	0	1	0	1	5
	at Akron	12/27	*	27	2-4	0-1	2-4	1-3	4	2	2	4	0	0	6
	Milwaukee	12/31	*	14	1-3	0-0	0-1	2-2	4	1	0	1	1	0	2
	Green Bay	1/2	*	30	4-7	0-2	2-4	4-1	5	5	1	3	0	3	10
	at Detroit	1/8	*	20	3-3	0-0	0-0	3-4	7	1	2	1	0	2	6
	at Wright St.	1/10		17	1-3	0-1	0-1	1-2	3	3	1	0	0	1	2
	2009-2010		17-12	397	39-88	5-26	13-27	28-44	72	43	26	23	4	25	96
	Pct./Per Game			23.4	.443	.192	.481		4.2		1.5				5.6
.	CAREER		83-43	1635	174-418	51-156	77-142	112-156	268	172	85	96	8	87	476
	Pct./Per Game			19.7	.416	.327	.542		3.2		1.0				5.7

Season Highs

Points
Rebounds
Assists
FG Made
3Pt Made
FT Made

14, at Butler (12/5/09) 7, twice (M.R. 1/8/10) 5, Concordia (12/19/09) 6, at Butler (12/5/09) 2, twice (M.R. 11/29/09) 2, five times (M.R. 1/2/10)

Career Highs

Points Rebounds Assists FG Made 3Pt Made FT Made 28, Green Bay (1/24/09) 14, vs. Iona (11/22/08) 5, Concordia (12/19/09) 9, Green Bay (1/24/09) 6, Green Bay (1/24/09) 6, Akron (2/21/09)



bounds 1/8 at Detroit


#20 TOMMY KURTH

Guard * Freshman * 6'1" Osceola, Ind./ Penn

- Freshman has appeared in 16 games this year, starting each of the last nine
- Solid ballhandler is second on team with assist/turnover ratio of 2.00
- Pulled down a career-best six rebounds at IPFW 12/22
- Handed out four assists and registered four steals 12/19 against Concordia
- Knocked down a pair of triples for career-high six points 12/5 at Butler
- Dished out five assists without committing a turnover in first career game 11/13 at Ball State

		_													_
	Opponent	Date	GS	Min	FG-FGA	3FG-FGA	FT-FTA	O-D	REB	PF	Α	TO	Blk	Stl	Pts
	at Ball St.	11/13		21	0-3	0-3	0-0	0-1	1	2	5	0	0	2	0
	at #6/4 UNC	11/15		8	1-1	1-1	0-2	0-0	0	2	0	0	0	0	3
	IU-South Bend	11/19		8	1-1	1-1	0-0	0-1	1	1	0	0	0	0	3
	at #2/2 MSU	11/22		15	0-1	0-1	0-0	0-1	1	3	1	0	1	1	0
	at Ga. Southern	11/27		3	0-0	0-0	0-0	0-0	0	0	0	1	0	0	0
	vs. Troy	11/28		14	0-3	0-2	0-0	0-2	2	1	2	0	0	2	0
	vs. ArkFort Smith	11/29					Di	d Not F	Play						
	at #23/20 Butler	12/5		16	2-2	2-2	0-0	0-1	1	3	2	1	0	1	6
.	at #5/5 Purdue	12/9	*	26	1-3	0-2	1-1	0-0	0	1	2	2	0	1	3
1	Toledo	12/12	*	27	1-1	1-1	1-3	0-4	4	1	2	0	0	1	4
	Concordia (Wis.)	12/19	*	28	0-0	0-0	0-0	0-3	3	2	4	1	0	4	0
	at IPFW	12/22	*	27	1-4	1-3	0-0	1-5	6	1	1	2	0	1	3
	at Akron	12/27	*	25	0-1	0-1	0-0	0-1	1	3	0	3	0	1	0
	Milwaukee	12/31	*	21	0-1	0-1	0-0	0-2	2	2	2	0	0	0	0
	Green Bay	1/2	*	20	0-0	0-0	2-3	0-1	1	0	1	0	0	0	2
-	at Detroit	1/8	*	28	1-3	1-2	0-0	0-4	4	1	1	1	0	1	3
	at Wright St.	1/10	*	20	2-2	0-0	1-1	0-2	2	1	3	2	0	0	5
/															
	2009-2010		16-9	307	10-26	7-20	5-10	1-28	29	24	26	13	1	15	32
,	Pct./Per Game			19.2	.385	.350	.500		1.8		1.6				2.0

Career Highs Points 6, at Butler (12/5/09) Rebounds 6, at IPFW (12/22/09) Assists 5, at Ball St. (11/13/09) FG Made 2, twice (M.R. 11/01/10) 3Pt Made 2, at Butler (12/5/09) FT Made 2, Green Bay (1/2/10)



Thursday, January 14, 2010 - 7:05 p.m.

Men's Basketball Contact: Aaron Leavitt Aaron.Leavitt@yalpo.edu 219.464.6953 (phone) * 219.464.5762 (fax) 1009 Union Street * Valparaiso, IN * 46383 www.valpoathletics.com



#23 **MATT KENNEY**

Guard * Freshman * 6'3" Mooresville, Ind./ Mooresville

- Has appeared in all 17 games, making five starts
- Leads team with 2.67 assist/turnover ratio and is second on squad with 2.4 assists/game
- Has played a career-high 26 minutes in three of the last four games
- Played career-high 26 minutes 12/31 in win over Milwaukee, scoring ten points on 4-of-5 shooting
- Knocked down three 3-pointers en route to careerhigh 11 points 11/28 vs. Troy
- Registered seven assists without a turnover in win over Arkansas-Fort Smith 11/29

						www.	.varpoursic	1103.00//1							
	Opponent	Date	GS	Min	FG-FGA	3FG-FGA	FT-FTA	O-D	REB	PF	Α	то	Blk	Stl	Pts
	at Ball St.	11/13		20	0-1	0-1	2-3	2-0	2	4	2	1	0	1	2
	at #6/4 UNC	11/15		24	3-6	0-1	2-2	2-1	3	0	3	0	0	2	8
	IU-South Bend	11/19		21	0-5	0-2	0-0	0-2	2	2	1	0	0	1	0
	at #2/2 MSU	11/22		9	0-1	0-1	0-0	0-2	2	1	2	1	0	0	0
	at Ga. Southern	11/27	*	14	1-2	0-1	0-0	0-1	1	0	2	1	0	1	2
	vs. Troy	11/28	*	23	3-5	3-5	2-2	0-0	0	1	2	2	0	0	11
	vs. ArkFort Smith	11/29	*	25	1-3	0-2	0-1	0-3	3	2	7	0	0	2	2
	at #23/20 Butler	12/5	*	19	1-2	1-1	0-0	0-1	1	4	0	1	1	0	3
.	at #5/5 Purdue	12/9	*	17	3-5	0-1	3-5	1-2	3	1	2	0	0	0	9
1	Toledo	12/12		19	2-5	0-1	1-1	1-2	3	2	2	0	0	1	5
	Concordia (Wis.)	12/19		15	0-0	0-0	0-0	1-0	1	3	4	1	0	2	0
	at IPFW	12/22		20	1-2	0-1	0-0	0-2	2	4	1	0	0	1	2
	at Akron	12/27		14	1-2	1-1	4-4	0-1	1	0	1	0	0	1	7
	Milwaukee	12/31		26	4-5	2-3	0-0	1-1	2	3	2	2	1	2	10
	Green Bay	1/2		14	0-4	0-3	0-0	0-0	0	2	2	0	0	0	0
	at Detroit	1/8		26	2-6	1-3	0-0	0-2	2	2	4	0	0	2	5
3	at Wright St.	1/10		26	1-6	1-4	0-0	0-3	3	2	3	6	0	0	3
,	2009-2010 Pct./Per Game		17-6	332 19.5	23-60 .383	9-31 .290	14-18 .778	8-23	31 1.8	33	40 2.4	15	2	16	69 4.1
- 1															

Season Highs 11, vs. Troy (11/28/09) 3, four times (M.R. 12/12/09) Points Rebounds 7, vs. Ark.-Fort Smith (11/29/09) Assists FG Made 4, Milwaukee (12/31/09) 3Pt Made FT Made 4, at Akron (12/27/09)

Career Highs 11, vs. Troy (11/28/09) 3, four times (M.R. 12/12/09) Points Rebounds 7, vs. Ark.-Fort Smith (11/29/09) Assists FG Made 4, Milwaukee (12/31/09) 3Pt Made FT Made 4, at Akron (12/27/09)



#32 **BRANDON** WOOD

Guard * Jr./So. * 6'2" Kokomo, Ind./Kokomo [Highland C.C./Southern III.]

- Transfer has started 15 of 16 games this year
- Leads Horizon League and team with 19.0 points/ game, which is good for 40th nationally
- Scored in double figures 15 times and surpassed 20 points on eight occasions
- Has paced Valpo in the scoring column in 11 games
- Recorded a game-high 22 points 12/31 in HL win over Milwaukee
- Set a new Crusader D-I record with 39 points 11/ 27 at Georgia Southern, going 13-of-18 from the floor and 10-of-12 from the foul line
- Posted 30 points, including six 3-pointers, 11/15 at #6/4 North Carolina
- Ranks third in league in field goal percentage (.485) and in 3-point percentage (.451)


					.=. =								0.1	-
Opponent	Date	GS			3FG-FGA			REB	PF	Α	TO	Blk	StI	Pts
at Ball St.	11/13	*	30	9-23	3-6	4-4	4-1	5	3	2	3	0	1	25
at #6/4 UNC	11/15	*	34	12-19	6-10	0-1	0-1	1	4	0	2	1	2	30
IU-South Bend	11/19	*	23	4-10	0-3	4-6	1-2	3	1	0	2	0	0	12
at #2/2 MSU	11/22	*	31	7-18	1-6	9-10	0-2	2	1	0	3	0	2	24
at Ga. Southern	11/27	*	36	13-18	3-7	10-12	1-8	9	0	3	4	0	3	39
vs. Troy	11/28	*	29	6-14	4-9	3-4	2-2	4	2	0	1	0	0	19
vs. ArkFort Smith	11/29	*	34	5-8	0-2	2-4	1-6	7	2	3	1	0	2	12
at #23/20 Butler	12/5	*	27	2-6	1-3	2-2	0-1	1	5	2	3	0	0	7
at #5/5 Purdue	12/9		32	6-14	3-4	6-6	2-7	9	2	1	4	1	0	21
Toledo	12/12	*	28	5-10	1-3	2-4	0-5	5	2	6	3	0	1	13
Concordia (Wis.)	12/19	*	27	8-13	1-3	4-5	1-5	6	0	6	4	0	0	21
at IPFW	12/22	*	31	9-16	4-7	1-4	2-4	6	3	1	3	0	1	23
at Akron	12/27	*	33	7-17	3-8	1-2	1-4	5	2	0	3	0	1	18
Milwaukee	12/31	*	37	6-15	4-7	6-6	0-5	5	0	2	3	0	2	22
Green Bay	1/2	*	36	6-14	2-3	4-4	0-8	8	3	1	4	0	2	18
at Detroit	1/8	*	27	6-10	1-1	0-1	0-2	2	5	3	6	0	2	13
at Wright St.	1/10	*	34	2-8	0-0	2-2	1-4	5	1	5	1	0	0	6
2009-2010 Pct./Per Game		17-16	529 31.1	113-233 .485	37-82 .451	60-77 .779	16-67	83 4.9	36	35 2.1	50	2	19	323 19.0

Season Highs

39, at Georgia Southern (11/27/09) 9, twice (M.R. 12/9/09) Rebounds 6, twice (M.R. 12/19/09) FG Made 13, at Georgia Southern (11/27/09) 3Pt Made 6, at North Carolina (11/15/09) FT Made 10, at Georgia Southern (11/27/09)

Career Highs (at Valpo)

Points 39, at Georgia Southern (11/27/09) 9, twice (M.R. 12/9/09) 6, twice (M.R. 12/19/09) FG Made 13, at Georgia Southern (11/27/09) 6, at North Carolina (11/15/09 FT Made 10, at Georgia Southern (11/27/09



Thursday, January 14, 2010 - 7:05 p.m.

Men's Basketball Contact: Aaron Leavitt Aaron.Leavitt@valpo.edu 219.464.6953 (phone) * 219.464.5762 (fax) 1009 Union Street * Valparaiso, IN * 46383 www.valpoathletics.com



#45 **RYAN BROEKHOFF**

Guard * Freshman * 6'6" Frankston, Victoria, Australia/ **Australian Institute of Sport**

- Has played in all 17 games this season, starting six times
- Sharpshooter ranks 13th in league with a .395 3point percentage
- Has scored in double figures twice this year
- Connected on four trifectas en route to career-high 17 points against Concordia 12/19
- Also pulled down career-best eight rebounds in win over the Falcons
- Scored 14 points, including three triples, at Georgia Southern 11/27
- Handed out four assists without a turnover 12/22 at IPFW

							· impounsi	2203.00772							
Ī	Opponent	Date	GS	Min	FG-FGA	3FG-FGA	FT-FTA	O-D	REB	PF	Α	то	Blk	Stl	Pts
	at Ball St.	11/13		9	1-4	1-3	0-0	0-0	0	1	0	0	1	1	3
	at #6/4 UNC	11/15		11	2-2	1-1	2-2	0-1	1	0	1	1	0	1	7
	IU-South Bend	11/19	*	12	0-1	0-1	0-0	0-2	2	0	2	2	0	0	0
	at #2/2 MSU	11/22		16	1-4	1-4	0-0	0-1	1	1	1	0	0	1	3
	at Ga. Southern	11/27	*	25	5-7	3-5	1-2	1-4	5	2	2	0	0	0	14
	vs. Troy	11/28	*	13	1-4	0-1	0-0	2-0	2	1	1	0	0	0	2
	vs. ArkFort Smith	11/29	*	6	1-5	0-1	0-0	1-0	1	0	1	0	0	0	2
	at #23/20 Butler	12/5	*	14	1-3	0-1	0-0	1-1	2	4	0	1	0	1	2
	at #5/5 Purdue	12/9	*	10	2-5	1-4	0-0	1-1	2	1	0	1	0	0	5
	Toledo	12/12		8	3-4	3-4	0-0	0-2	2	2	0	1	0	0	9
	Concordia (Wis.)	12/19		17	6-12	4-7	1-2	3-5	8	2	1	1	1	0	17
	at IPFW	12/22		20	1-3	0-2	5-6	1-1	2	1	4	0	1	2	7
	at Akron	12/27		17	2-3	1-1	0-0	1-0	1	1	1	1	0	0	5
	Milwaukee	12/31		7	1-2	1-1	0-0	0-0	0	0	0	1	1	1	3
	Green Bay	1/2		9	0-3	0-3	0-0	0-3	3	1	0	0	0	0	0
	at Detroit	1/8		6	0-1	0-1	0-0	1-1	2	1	0	0	0	0	0
	at Wright St.	1/10		15	2-4	1-3	0-0	1-1	2	0	1	0	0	0	5
	2009-2010 Pct./Per Game		17-6	215 12.6	29-67 .433	17-43 .395	9-12 .750	13-23	36 2.1	18	15 0.9	9	4	7	84 4.9
	. ota, o. oanic					.000	50				0.0				-1.0

	Season Highs
Points	17, Concordia (12/19/09)
Rebounds	8, Concordia (12/19/09)
Assists	4, at IPFW (12/22/09)
FG Made	6, Concordia (12/19/09)
3Pt Made	4, Concordia (12/19/09)
FT Made	5, at IPFW (12/22/09)

	Career Highs
Points	17, Concordia (12/19/09)
Rebounds	8, Concordia (12/19/09)
Assists	4, at IPFW (12/22/09)
FG Made	6, Concordia (12/19/09)
3Pt Made	4, Concordia (12/19/09)
FT Made	5, at IPFW (12/22/09)



#33 **CHRIS HALVORSEN**

Forward * Freshman * 6'8" St. Paul, Minn./ **Henry Sibley**

- Has appeared in eight games this year for the Crusaders
- Connected on both shot attempts for four points against Toledo 12/12
- Has registered a pair of rebounds on three occasions, most recently in win over Concordia 12/19
- Handed out two assists twice this year



#42 **MILOS MILOSEVIC**

Forward * Sophomore * 6'7" Bar, Montenegro/Oakmont (Calif.) H.S. [Yuba College]

- Has seen action in 11 games during first year in Crusader uniform
- Connected on only shot attempt in three minutes last time out at Detroit
- Broken into the scoring column five times, including four points 11/28 vs. Troy in a career-high 13 minutes
- Also pulled down three rebounds against the Trojans
- Registered a pair of assists in win over IU-South Bend 11/19

	Season Highs
Points	4, Toledo (12/12/09
Rebounds	2, three times (M.R. 12/19/09
Assists	2, twice (M.R. 12/19/09
FG Made	2, Toledo (12/12/09
3Dt Mada	Non


1, three times (M.R. 12/27

FT Made

	Career Highs
Points	4, Toledo (12/12/09
Rebounds	2, three times (M.R. 12/19/09
Assists	2, twice (M.R. 12/19/09
FG Made	2, Toledo (12/12/0
3Pt Made	Nor
FT Made	1, three times (M.R. 12/27/09

S	eason Highs
Points	4, vs. Troy (11/28/09)
Rebounds	3, vs. Troy (11/28/09)
Assists	2, IUSB (11/19/09)
FG Made	2, vs. Troy (11/28/09)
3Pt Made	None
ET Made 1 a	t Georgia Southern (11/27/00)

Career Highs (at Valpo)							
Points	4, vs. Troy (11/28/09)						
Rebounds	3, vs. Troy (11/28/09)						
Assists	2, IUSB (11/19/09)						
FG Made	2, vs. Troy (11/28/09)						
3Pt Made	None						
FT Made 1, at Ge	orgia Southern (11/27/09)						



Thursday, January 14, 2010 - 7:05 p.m.

Men's Baskethall Contact: Aaron Leavitt Aaron.Leavitt@yalpo.edu 219.464.6953 (phone) * 219.464.5762 (fax) 1009 Union Street * Valparaiso, IN * 46383 www.valpoathletics.com



#3 **HRVOJE VUCIC**

Center * Freshman * 7'1" Split, Croatia/ **Faust Vrancic**

- Has not played in a game this season in anticipation of using year as a redshirt season.
- Played basketball in Croatia for Cibona Zagreb, playing for squad in Nike International Junior Tournament each of the last two years
- Averaged 7.8 points and 4.0 rebounds per game in the 2008 tournament, including a 21-point, eightrebound effort in win over Eldo Caserta



Guard * Sophomore * 5'11" Frankenmuth, Mich./ **Frankenmuth**

- Walk-on has made seven appearances this year for Valpo
- Scored first career field goal at #2/2 Michigan State 11/22
- Handed out first career assist in win over Toledo
- Came up with an offensive rebound and a steal 12/19 against Concordia



Points

#15 **ERIK BUGGS**

Guard * Sophomore * 5'10" Memphis, Tenn./ Mitchell

- Appeared in six of season's first seven games, making one start, before announcing intention to sit out remainder of season in anticipation of applying for Medical Hardship Waiver due to injury
- Started win over Arkansas-Fort Smith 11/29, registering three points, three rebounds and three as-
- Handed out season-best four assists vs. Troy 11/
- Scored season-high five points against IU-South Bend 11/19

Season Highs 2, at Michigan St. (11/22/09) Points Rebounds 1, Concordia (12/19/09 Assists 1, Toledo (12/12/09 FG Made 1, at Michigan St. (11/22/09 3Pt Made FT Made

Career Highs

2, twice (M.R. 11/22/09) Points Rebounds 1, six times (M.R. 12/19/09) 1, Toledo (12/12/09 Assists FG Made 1, at Michigan St. (11/22/09 3Pt Made FT Made 2, Detroit (1/8/09

Season Highs 5, IUSB (11/19/09)

3, vs. Ark.-Fort Smith (11/29/09) Rebounds 4, vs. Troy (11/28/09) 1, three times (M.R. 11/29/09) Assists FG Made 1, vs. Ark.-Fort Smith (11/29/09 3Pt Made 3, IUSB (11/19/09) FT Made

Career Highs

Points 16, vs. San Diego (11/21/08) 7, Milwaukee (1/22/09) 8, at UCF (12/22/08) Rebounds Assists FG Made 6, three times (M.R. 1/22/09 3, vs. San Diego (11/21/08 4, UCF (11/18/08 3Pt Made FT Made

2009-2010 Valparaiso Men's Basketball Valparaiso Combined Team Statistics (as of Jan 13, 2010) All games

RECORD:	OVERALL	HOME	AWAY	NEUTRAL
ALL GAMES	6-11	4-1	1-9	1-1
CONFERENCE	1-4	1-1	0-3	0-0
NON-CONFERENCE	5-7	3-0	1-6	1-1

					Total		3-Poir	nt	F-Thro	W		Rebou	nds									
##	Player	gp-gs	min	avg	fg-fga	fg%	3fg-fga	3fg%	ft-fta	ft%	off	def	tot	avg	pf	dq	а	to	blk	stl	pts	avg
32	WOOD, Brandon	17-16	529	31.1	113-233	.485	37-82	.451	60-77	.779	16	67	83	4.9	36	2	35	50	2	19	323	19.0
04	JOHNSON, Cory	17-17	490	28.8	102-175	.583	5-9	.556	65-96	.677	43	62	105	6.2	44	2	19	41	12	22	274	16.1
10	McPHERSON, Brando	17-11	445	26.2	53-129	.411	27-65	.415	34-40	.850	4	23	27	1.6	48	1	43	33	2	9	167	9.8
01	ROGERS, Michael	17-7	332	19.5	36-82	.439	18-44	.409	10-14	.714	13	23	36	2.1	25	0	16	25	2	10	100	5.9
14	LITTLE, Howard	17-12	397	23.4	39-88	.443	5-26	.192	13-27	.481	28	44	72	4.2	43	3	26	23	4	25	96	5.6
45	BROEKHOFF, Ryan	17-6	215	12.6	29-67	.433	17-43	.395	9-12	.750	13	23	36	2.1	18	0	15	9	4	7	84	4.9
23	KENNEY, Matt	17-5	332	19.5	23-60	.383	9-31	.290	14-18	.778	8	23	31	1.8	33	0	40	15	2	16	69	4.1
20	KURTH, Tommy	16-9	307	19.2	10-26	.385	7-20	.350	5-10	.500	1	28	29	1.8	24	0	26	13	1	15	32	2.0
15	BUGGS, Erik	6-1	80	13.3	3-5	.600	1-3	.333	3-4	.750	0	7	7	1.2	15	2	13	10	0	4	10	1.7
05	WITT, Cameron	15-1	147	9.8	10-32	.313	0-1	.000	0-1	.000	6	18	24	1.6	38	2	9	16	3	1	20	1.3
42	MILOSEVIC, Milos	11-0	73	6.6	6-14	.429	0-1	.000	1-2	.500	2	9	11	1.0	15	0	3	4	1	1	13	1.2
33	HALVORSEN, Chris	9-0	40	4.4	3-4	.750	0-0	.000	3-7	.429	1	5	6	0.7	4	0	5	4	0	1	9	1.0
11	SHELTON, Nick	7-0	13	1.9	1-1	1.000	0-0	.000	0-1	.000	1	0	1	0.1	0	0	1	3	0	1	2	0.3
	Team										28	28	56		1			5				
	Total	17	3400		428-916	.467	126-325	.388	217-309	.702	164	360	524	30.8	344	12	251	251	33	131	1199	70.5
	Opponents	17	3400		422-904	.467	111-299	.371	290-423	.686	187	370	557	32.8	285	-	234	243	60	120	1247	73.4

TEAM STATISTICS	VALPO	OPP
SCORING	1199	1247
Points per game	70.5	73.4
Scoring margin	-2.8	-
FIELD GOALS-ATT	428-916	422-904
Field goal pct	.467	.467
3 POINT FG-ATT	126-325	111-299
3-point FG pct	.388	.371
3-pt FG made per game	7.4	6.5
FREE THROWS-ATT	217-309	290-423
Free throw pct	.702	.686
F-Throws made per game	12.8	17.1
REBOUNDS	524	557
Rebounds per game	30.8	32.8
Rebounding margin	-1.9	-
ASSISTS	251	234
Assists per game	14.8	13.8
TURNOVERS	251	243
Turnovers per game	14.8	14.3
Turnover margin	-0.5	-
Assist/turnover ratio	1.0	1.0
STEALS	131	120
Steals per game	7.7	7.1
BLOCKS	33	60
Blocks per game	1.9	3.5
ATTENDANCE	13319	70381
Home games-Avg/Game	5-2664	10-6922
Neutral site-Avg/Game	-	2-581

Score by Periods	1st	2nd	Totals
Valparaiso	566	633	1199
Opponents	579	668	1247

	Date	Opponent		Score	Att.
	11/13/09	at Ball State	L	78-88	4175
	11/15/09	at #6/4 North Carolina	L	77-88	17020
	11/19/09	IU-SOUTH BEND	W	78-56	2468
!	11/22/09	at #2/2 Michigan State	L	60-90	14759
!	11/27/09	at Georgia Southern	W	97-89	1587
!	11/28/09	vs Troy	L	64-80	598
!	11/29/09	vs Arkansas-Fort Smith	W	86-74	564
*	12/05/09	at #23/20 Butler	L	67-84	6125
	12/09/09	at #5/5 Purdue	L	62-86	14034
	12/12/09	TOLEDO	W	81-49	3278
	12/19/09	CONCORDIA (WIS.)	W	83-57	2423
	12/22/09	at IPFW	L	72-75	1891
	12/27/09	at Akron	L	57-77	2825
*	12/31/09	MILWAUKEE	W	55-54	2388
*	01/02/10	GREEN BAY	L	58-64	2762
*	01/08/10	at Detroit	L	67-77	2277
*	01/10/10	at Wright State	L	57-59	4526

^{! =} Legends Classic (Host sites/Statesboro, Ga.)
* = Conference game

2009-2010 Valparaiso Men's Basketball Valparaiso Combined Team Statistics (as of Jan 13, 2010) Conference games

RECORD:	OVERALL	HOME	AWAY	NEUTRAL
ALL GAMES	1-4	1-1	0-3	0-0
CONFERENCE	1-4	1-1	0-3	0-0
NON-CONFERENCE	0-0	0-0	0-0	0-0

				Total		3-Poi	nt	F-Thro	ow	l	Rebou	nds									
Player	gp-gs	min	avg	fg-fga	fg%	3fg-fga	3fg%	ft-fta	ft%	off	def	tot	avg	pf	dq	а	to	blk	stl	pts	avg
JOHNSON, Cory	5-5	154	30.8	28-47	.596	5-5	1.000	23-28	.821	8	19	27	5.4	16	1	5	13	3	4	84	16.8
WOOD, Brandon	5-5	161	32.2	22-53	.415	8-14	.571	14-15	.933	1	20	21	4.2	14	2	13	17	0	6	66	13.2
ROGERS, Michael	5-4	143	28.6	15-33	.455	9-17	.529	1-2	.500	3	6	9	1.8	11	0	5	11	1	1	40	8.0
LITTLE, Howard	5-3	112	22.4	15-26	.577	0-6	.000	4-10	.400	10	11	21	4.2	11	1	7	6	1	7	34	6.8
McPHERSON, Brando	5-2	119	23.8	9-28	.321	2-10	.200	5-6	.833	2	2	4	8.0	13	0	12	11	1	3	25	5.0
KENNEY, Matt	5-1	111	22.2	8-23	.348	5-14	.357	0-0	.000	1	7	8	1.6	13	0	11	9	2	4	21	4.2
KURTH, Tommy	5-4	105	21.0	5-8	.625	3-5	.600	3-4	.750	0	10	10	2.0	7	0	9	4	0	2	16	3.2
BROEKHOFF, Ryan	5-1	51	10.2	4-13	.308	2-9	.222	0-0	.000	3	6	9	1.8	6	0	1	2	1	2	10	2.0
WITT, Cameron	3-0	31	10.3	3-6	.500	0-0	.000	0-1	.000	4	6	10	3.3	2	0	0	3	1	0	6	2.0
MILOSEVIC, Milos	2-0	11	5.5	1-3	.333	0-0	.000	0-0	.000	1	1	2	1.0	2	0	0	2	0	0	2	1.0
HALVORSEN, Chris	1-0	2	2.0	0-0	.000	0-0	.000	0-0	.000	0	0	0	0.0	0	0	0	0	0	1	0	0.0
Team										9	9	18					1				
Total	5	1000		110-240	.458	34-80	.425	50-66	.758	42	97	139	27.8	95	4	63	79	10	30	304	60.8
Opponents	5	1000		110-244	.451	33-98	.337	85-116	.733	53	96	149	29.8	69	-	61	63	15	40	338	67.6
	JOHNSON, Cory WOOD, Brandon ROGERS, Michael LITTLE, Howard McPHERSON, Brando KENNEY, Matt KURTH, Tommy BROEKHOFF, Ryan WITT, Cameron MILOSEVIC, Milos HALVORSEN, Chris Team Total	JOHNSON, Cory 5-5 WOOD, Brandon 5-5 ROGERS, Michael 5-4 LITTLE, Howard 5-3 McPHERSON, Brando 5-2 KENNEY, Matt 5-1 KURTH, Tommy 5-4 BROEKHOFF, Ryan 5-1 WITT, Cameron 3-0 MILOSEVIC, Milos 2-0 HALVORSEN, Chris 1-0 Team Total 5	JOHNSON, Cory 5-5 154 WOOD, Brandon 5-5 161 ROGERS, Michael 5-4 143 LITTLE, Howard 5-3 112 McPHERSON, Brando 5-2 119 KENNEY, Matt 5-1 111 KURTH, Tommy 5-4 105 BROEKHOFF, Ryan 5-1 51 WITT, Cameron 3-0 31 MILOSEVIC, Milos 2-0 11 HALVORSEN, Chris 1-0 2 Team 5 1000	JOHNSON, Cory 5-5 154 30.8 WOOD, Brandon 5-5 161 32.2 ROGERS, Michael 5-4 143 28.6 LITTLE, Howard 5-3 112 22.4 McPHERSON, Brando 5-2 119 23.8 KENNEY, Matt 5-1 111 22.2 KURTH, Tommy 5-4 105 21.0 BROEKHOFF, Ryan 5-1 51 10.2 WITT, Cameron 3-0 31 10.3 MILOSEVIC, Milos 2-0 11 5.5 HALVORSEN, Chris 1-0 2 2.0 Team 5 1000	Player gp-gs min avg fg-fga JOHNSON, Cory 5-5 154 30.8 28-47 WOOD, Brandon 5-5 161 32.2 22-53 ROGERS, Michael 5-4 143 28.6 15-33 LITTLE, Howard 5-3 112 22.4 15-26 McPHERSON, Brando 5-2 119 23.8 9-28 KENNEY, Matt 5-1 111 22.2 8-23 KURTH, Tommy 5-4 105 21.0 5-8 BROEKHOFF, Ryan 5-1 51 10.2 4-13 WITT, Cameron 3-0 31 10.3 3-6 MILOSEVIC, Milos 2-0 11 5.5 1-3 HALVORSEN, Chris 1-0 2 2.0 0-0 Team 5 1000 110-240	JOHNSON, Cory 5-5 154 30.8 28-47 .596 WOOD, Brandon 5-5 161 32.2 22-53 .415 ROGERS, Michael 5-4 143 28.6 15-33 .455 LITTLE, Howard 5-3 112 22.4 15-26 .577 McPHERSON, Brando 5-2 119 23.8 9-28 .321 KENNEY, Matt 5-1 111 22.2 8-23 .348 KURTH, Tommy 5-4 105 21.0 5-8 .625 BROEKHOFF, Ryan 5-1 51 10.2 4-13 .308 WITT, Cameron 3-0 31 10.3 3-6 .500 MILOSEVIC, Milos 2-0 11 5.5 1-3 .333 HALVORSEN, Chris 1-0 2 2.0 0-0 .000 Team 5 1000 110-240 .458	Player gp-gs min avg fg-fga fg% 3fg-fga JOHNSON, Cory 5-5 154 30.8 28-47 .596 5-5 WOOD, Brandon 5-5 161 32.2 22-53 .415 8-14 ROGERS, Michael 5-4 143 28.6 15-33 .455 9-17 LITTLE, Howard 5-3 112 22.4 15-26 .577 0-6 McPHERSON, Brando 5-2 119 23.8 9-28 .321 2-10 KENNEY, Matt 5-1 111 22.2 8-23 .348 5-14 KURTH, Tommy 5-4 105 21.0 5-8 .625 3-5 BROEKHOFF, Ryan 5-1 51 10.2 4-13 .308 2-9 WITT, Cameron 3-0 31 10.3 3-6 .500 0-0 MILOSEVIC, Milos 2-0 11 5.5 1-3 .333 0-0 HALVORSEN, Chris 1-0	Player gp-gs min avg fg-fga fg% 3fg-fga 3fg% JOHNSON, Cory 5-5 154 30.8 28-47 .596 5-5 1.000 WOOD, Brandon 5-5 161 32.2 22-53 .415 8-14 .571 ROGERS, Michael 5-4 143 28.6 15-33 .455 9-17 .529 LITTLE, Howard 5-3 112 22.4 15-26 .577 0-6 .000 McPHERSON, Brando 5-2 119 23.8 9-28 .321 2-10 .200 KENNEY, Matt 5-1 111 22.2 8-23 .348 5-14 .357 KURTH, Tommy 5-4 105 21.0 5-8 .625 3-5 .600 BROEKHOFF, Ryan 5-1 51 10.2 4-13 .308 2-9 .222 WITT, Cameron 3-0 31 10.3 3-6 .500 0-0 .000 MI	Player gp-gs min avg fg-fga fg% 3fg-fga 3fg% ft-fta JOHNSON, Cory 5-5 154 30.8 28-47 .596 5-5 1.000 23-28 WOOD, Brandon 5-5 161 32.2 22-53 .415 8-14 .571 14-15 ROGERS, Michael 5-4 143 28.6 15-33 .455 9-17 .529 1-2 LITTLE, Howard 5-3 112 22.4 15-26 .577 0-6 .000 4-10 McPHERSON, Brando 5-2 119 23.8 9-28 .321 2-10 .200 5-6 KENNEY, Matt 5-1 111 22.2 8-23 .348 5-14 .357 0-0 KURTH, Tommy 5-4 105 21.0 5-8 .625 3-5 .600 3-4 BROEKHOFF, Ryan 5-1 51 10.2 4-13 .308 2-9 .222 0-0 MILO	Player gp-gs min avg fg-fga fg% 3fg-fga 3fg% ft-fta ft% JOHNSON, Cory 5-5 154 30.8 28-47 .596 5-5 1.000 23-28 .821 WOOD, Brandon 5-5 161 32.2 22-53 .415 8-14 .571 14-15 .933 ROGERS, Michael 5-4 143 28.6 15-33 .455 9-17 .529 1-2 .500 LITTLE, Howard 5-3 112 22.4 15-26 .577 0-6 .000 4-10 .400 McPHERSON, Brando 5-2 119 23.8 9-28 .321 2-10 .200 5-6 .833 KENNEY, Matt 5-1 111 22.2 8-23 .348 5-14 .357 0-0 .000 KURTH, Tommy 5-4 105 21.0 5-8 .625 3-5 .600 3-4 .750 BROEKHOFF, Ryan 5-1 <	Player gp-gs min avg fg-fga fg% 3fg-fga 3fg% ft-fta ft% off JOHNSON, Cory 5-5 154 30.8 28-47 .596 5-5 1.00 23-28 .821 8 WOOD, Brandon 5-5 161 32.2 22-53 .415 8-14 .571 14-15 .933 1 ROGERS, Michael 5-4 143 28.6 15-33 .455 9-17 .529 1-2 .500 3 LITTLE, Howard 5-3 112 22.4 15-26 .577 0-6 .000 4-10 .400 10 McPHERSON, Brando 5-2 119 23.8 9-28 .321 2-10 .200 5-6 .833 2 KENNEY, Matt 5-1 111 22.2 8-23 .348 5-14 .357 0-0 .000 1 KURTH, Tommy 5-4 10.5 10.5 5-8 .625 3-5	Player gp-gs min avg fg-fga fg% 3fg-fga 3fg% ft-fta ft% off def JOHNSON, Cory 5-5 154 30.8 28-47 .596 5-5 1.000 23-28 .821 8 19 WOOD, Brandon 5-5 161 32.2 22-53 .415 8-14 .571 14-15 .933 1 20 ROGERS, Michael 5-4 143 28.6 15-33 .455 9-17 .529 1-2 .500 3 6 LITTLE, Howard 5-3 112 22.4 15-26 .577 0-6 .000 4-10 .400 10 11 McPHERSON, Brando 5-2 119 23.8 9-28 .321 2-10 .200 5-6 .833 2 2 KENNEY, Matt 5-1 111 22.2 8-23 .348 5-14 .357 0-0 .000 1 7 KURTH, Tommy	Player gp-gs min avg fg-fga fg% 3fg-fga 3fg% ft-fta ft% off def tot JOHNSON, Cory 5-5 154 30.8 28-47 .596 5-5 1.000 23-28 .821 8 19 27 WOOD, Brandon 5-5 161 32.2 22-53 .415 8-14 .571 14-15 .933 1 20 21 ROGERS, Michael 5-4 143 28.6 15-33 .455 9-17 .529 1-2 .500 3 6 9 LITTLE, Howard 5-3 112 22.4 15-26 .577 0-6 .000 4-10 .400 10 11 21 McPHERSON, Brando 5-2 119 23.8 9-28 .321 2-10 .200 .5-6 .833 2 2 4 KENNEY, Matt 5-1 111 22.2 8-23 .348 5-14 .357	Player gp-gs min avg fg-fga fg% 3fg-fga 3fg% ft-fta ft% off def tot avg JOHNSON, Cory 5-5 154 30.8 28-47 .596 5-5 1.00 23-28 .821 8 19 27 5.4 WOOD, Brandon 5-5 161 32.2 22-53 .415 8-14 .571 14-15 .933 1 20 21 4.2 ROGERS, Michael 5-4 143 28.6 15-33 .455 9-17 .529 1-2 .500 3 6 9 1.8 LITTLE, Howard 5-3 112 22.4 15-26 .577 0-6 .000 4-10 .400 10 11 21 4.2 MCPHERSON, Brando 5-2 119 23.8 9-28 .321 2-10 .200 5-6 .833 2 2 4 0.8 KENNEY, Matt 5-1 11	Player gp-gs min avg fg-fga fg% 3fg-fga 3fg% ft-fta ft% off def tot avg pf JOHNSON, Cory 5-5 154 30.8 28-47 .596 5-5 1.000 23-28 .821 8 19 27 5.4 16 WOOD, Brandon 5-5 161 32.2 22-53 .415 8-14 .571 14-15 .933 1 20 21 4.2 14 ROGERS, Michael 5-4 143 28.6 15-33 .455 9-17 .529 1-2 .500 3 6 9 1.8 11 LITTLE, Howard 5-3 112 22.4 15-26 .577 0-6 .000 4-10 .400 10 11 21 4.2 11 MCPHERSON, Brando 5-2 119 23.8 9-28 .321 2-10 .200 5-6 .833 2 2 4 <	Player gp-gs min avg fg-fga fg% 3fg-fga 3fg-fga 3fg-fga 1ft% ft% def tot avg pf dq JOHNSON, Cory 5-5 154 30.8 28-47 .596 5-5 1.00 23-28 .821 8 19 27 5.4 16 1 WOOD, Brandon 5-5 161 32.2 22-53 .415 8-14 .571 14-15 .933 1 20 21 4.2 14 2 ROGERS, Michael 5-4 143 28.6 15-33 .455 9-17 .529 1-2 .500 3 6 9 1.8 11 0 LITTLE, Howard 5-3 112 22.4 15-26 .577 0-6 .000 4-10 .400 10 11 21 4.2 11 1 KENNEY, Matt 5-1 111 22.2 8-23 .348 5-14 .357 0-	Player gp-gs min avg fg-fga fg% 3fg-fga 3fg% ft-fta ft% off def tot avg pf dq a JOHNSON, Cory 5-5 154 30.8 28-47 .596 5-5 1.000 23-28 .821 8 19 27 5.4 16 1 5 WOOD, Brandon 5-5 161 32.2 22-53 .415 8-14 .571 14-15 .933 1 20 21 4.2 14 2 13 ROGERS, Michael 5-4 143 28.6 15-33 .455 9-17 .529 1-2 .500 3 6 9 1.8 11 0 5 LITTLE, Howard 5-3 112 22.4 15-26 .577 0-6 .000 4-10 .400 10 11 21 11 1 2 12 15-26 .577 0-6 .000 5-6 .83	Player P	Player gp-gs min avg fg-fga fg% 3fg-fga 3fg% ft-fta ft% off def tot avg pf dq a to blk JOHNSON, Corry 5-5 154 30.8 28-47 .596 5-5 1.000 23-28 .821 8 19 27 5.4 16 1 5 13 3 WOOD, Brandon 5-5 161 32.2 22-53 .415 8-14 .571 14-15 .933 1 20 21 4.2 14 2 13 17 0 ROGERS, Michael 5-4 143 28.6 15-33 .455 9-17 .529 1-2 .500 3 6 9 1.8 11 0 5 11 1 1 1 4 2 1 1 1 1 4 2 1 1 1 4 1 1 1 2	Player gp-gs min avg fg-fga fg% 3fg-fga 3fg-fga ft-fta ft-fta ftf def tot avg pf da to blk st JOHNSON, Cory 5-5 154 30.8 28-47 .596 5-5 1.000 23-28 .821 8 19 27 5.4 16 1 5 13 3 4 WOOD, Brandon 5-5 161 32.2 22-53 .415 8-14 .571 14-15 .933 1 20 21 4.2 14 2 13 17 0 6 ROGERS, Michael 5-4 143 28.6 15-33 .455 9-17 .529 1-2 .500 3 6 9 1.8 11 7 6 1 1 LITTLE, Howard 5-3 112 22.4 15-2 12.2 2-10 .200 5-6 .833 2 2 2	Player gp-gs min avg fg-fga fg% 3fg-fga 3fg% ft-fta ft% off def tot avg pt dq a blk stl pt JOHNSON, Cory 5-5 154 30.8 28-47 .596 5-5 1.00 23-28 .821 8 19 27 5.4 16 1 5 13 3 4 84 WOOD, Brandon 5-5 161 32.2 22-53 .415 8-14 .577 14-15 .933 1 20 21 4.2 14 2 13 17 0 6 6 6 9 1.8 11 0 5 11 1 1 4 2 14 2 1.1 1 1 4 2 1 1 1 1 1 1 1 1 1 1 1 1 1 1 1 1 1

TEAM STATISTICS	VALPO	OPP
SCORING	304	338
Points per game	60.8	67.6
Scoring margin	-6.8	-
FIELD GOALS-ATT	110-240	110-244
Field goal pct	.458	.451
3 POINT FG-ATT	34-80	33-98
3-point FG pct	.425	.337
3-pt FG made per game	6.8	6.6
FREE THROWS-ATT	50-66	85-116
Free throw pct	.758	.733
F-Throws made per game	10.0	17.0
REBOUNDS	139	149
Rebounds per game	27.8	29.8
Rebounding margin	-2.0	-
ASSISTS	63	61
Assists per game	12.6	12.2
TURNOVERS	79	63
Turnovers per game	15.8	12.6
Turnover margin	-3.2	-
Assist/turnover ratio	0.8	1.0
STEALS	30	40
Steals per game	6.0	8.0
BLOCKS	10	15
Blocks per game	2.0	3.0
ATTENDANCE	5150	12928
Home games-Avg/Game	2-2575	3-4309
Neutral site-Avg/Game	-	0-0

Score by Periods	1st	2nd	Totals
Valparaiso	154	150	304
Opponents	143	195	338

	Date	Opponent		Score	Att.
*	12/05/09	at #23/20 Butler	L	67-84	6125
*	12/31/09	MILWAUKEE	W	55-54	2388
*	01/02/10	GREEN BAY	L	58-64	2762
*	01/08/10	at Detroit	L	67-77	2277
*	01/10/10	at Wright State	L	57-59	4526

^{! =} Legends Classic (Host sites/Statesboro, Ga.)
* = Conference game

Official Basketball Box Score -- Game Totals -- Final Statistics Valparaiso vs Wright State 01/10/10 4:00 PM EST at Ervin J. Nutter Center

Valparaiso 57 • 6-11, 1-4 HL

		Total	3-Ptr		Re	boun	ds							
##	Player	FG-FGA	FG-FGA	FT-FTA	Off	Def	Tot	PF	TP	Α	ТО	Blk	Stl	Min
04	JOHNSON, Cory f	7-9	2-2	1-3	3	6	9	2	17	1	5	1	1	33
01	ROGERS, Michael g	4-7	4-6	0-0	1	0	1	1	12	0	3	0	0	24
10	McPHERSON, Brandon g	3-6	1-2	0-0	0	1	1	4	7	1	2	0	0	26
20	KURTH, Tommy g	2-2	0-0	1-1	0	2	2	1	5	3	2	0	0	20
32	WOOD, Brandon g	2-8	0-0	2-2	1	4	5	1	6	5	1	0	0	34
05	WITT, Cameron	0-0	0-0	0-0	0	1	1	0	0	0	0	0	0	5
14	LITTLE, Howard	1-3	0-1	0-1	1	2	3	3	2	1	0	0	1	17
23	KENNEY, Matt	1-6	1-4	0-0	0	3	3	2	3	3	6	0	0	26
45	BROEKHOFF, Ryan	2-4	1-3	0-0	1	1	2	0	5	1	0	0	0	15
	Team				1	3	4							
	Totals	22-45	9-18	4-7	8	23	31	14	57	15	19	1	2	200

FG % 1st Half: 13-27 50.0% 48.1% 2nd half: 9-18 Game: 22-45 48.9% 3FG % 1st Half: 4-10 40.0% 2nd half: 5-8 62.5% Game: 9-18 50.0% FT % 1st Half: 33.3% 75.0% Game: 4-7 1-3 2nd half: 3-4 57.1% Deadball Rebounds 0

Wright State 59 • 11-6, 4-2 HL

		Total	3-Ptr		Rel	boun	ds							
##	Player	FG-FGA	FG-FGA	FT-FTA	Off	Def	Tot	PF	TP	Α	TO	Blk	Stl	Min
05	COOPERWOOD, Cory	4-7	1-1	4-5	5	9	14	2	13	2	3	3	1	35
40	THOMAS, Ronnie	4-6	1-2	0-0	0	2	2	2	9	0	0	0	0	18
11	EVANS, N'Gai	4-8	2-4	2-4	1	2	3	3	12	5	1	0	1	38
32	BROWN, Todd	1-12	0-6	2-2	4	2	6	0	4	2	3	0	0	33
44	DUGGINS, Vaughn	7-15	2-7	2-4	3	1	4	0	18	2	2	0	2	39
03	TABLER, Troy	1-6	1-4	0-0	0	0	0	1	3	1	1	1	1	11
14	LAND, Cooper	0-0	0-0	0-0	0	1	1	0	0	0	0	0	0	6
30	GROTE, Scott	0-0	0-0	0-0	0	1	1	2	0	1	2	0	0	20
	Team				1	0	1							
	Totals	21-54	7-24	10-15	14	18	32	10	59	13	12	4	5	200

FG % 1st Half: 52.2% 9-31 29.0% 2nd half: 12-23 Game: 21-54 38.9% Deadball Rebounds 3FG % 1st Half: 3-14 21.4% 2nd half: 4-10 40.0% Game: 7-24 29.2% 1 FT % 1st Half: 6-6 100.0% 2nd half: 44.4% Game: 10-15 66.7%

Officials: Mike Sanzere, Patrick Adams and Zelton Steed Technical fouls: Valparaiso-None. Wright State-None.

Attendance: 4526

Score by periods	1st	2nd	Total
Valparaiso	31	26	57
Wright State	27	32	59

Last FG - VALPO 2nd-07:09, WSU 2nd-00:05. Largest lead - VALPO by 9 2nd-07:09, WSU by 2 1st-19:46.

	1111	Oli	ZIIU	rasi	
Points	Paint	T/O	Chance	Break	Bench
VALPO	20	7	14	0	10
WSU	14	16	10	4	3

Score tied - 3 times. Lead changed - 8 times.

Official Basketball Box Score -- Game Totals -- Final Statistics Valparaiso vs Detroit 01/08/10 7:00 p.m. at Calihan Hall, Detroit, MI

Valparaiso 67 • 6-10, 1-3

			Total	3-Ptr		Rel	boun	ds į							
##	Player		FG-FGA	FG-FGA	FT-FTA	Off	Def	Tot	PF	TP	Α	ТО	Blk	Stl	Min
04	JOHNSON, Cory	f	10-16	3-3	8-10	3	2	5	2	31	2	1	1	1	37
01	ROGERS, Michael	g	2-6	1-2	0-0	1	2	3	3	5	1	3	0	0	32
14	LITTLE, Howard	g	3-3	0-0	0-0	3	4	7	1	6	2	1	0	2	20
20	KURTH, Tommy	g	1-3	1-2	0-0	0	4	4	1	3	1	1	0	1	28
32	WOOD, Brandon	g	6-10	1-1	0-1	0	2	2	5	13	3	6	0	2	27
10	McPHERSON, Brandon		1-5	0-3	0-0	0	0	0	3	2	1	3	0	0	21
23	KENNEY, Matt		2-6	1-3	0-0	0	2	2	2	5	4	0	0	2	26
42	MILOSEVIC, Milos		1-1	0-0	0-0	0	0	0	1	2	0	1	0	0	3
45	BROEKHOFF, Ryan		0-1	0-1	0-0	1	1	2	1	0	0	0	0	0	6
	Team					0	1	1				1			
	Totals		26-51	7-15	8-11	8	18	26	19	67	14	17	1	8	200

2nd half: 12-27 FG % 1st Half: 14-24 58.3% 44.4% Game: 26-51 51.0% 3FG % 1st Half: 4-7 57.1% 2nd half: 3-8 37.5% Game: 7-15 46.7% FT % 1st Half: 2-5 40.0% 100.0% Game: 8-11 2nd half: 6-6 72.7%

Deadball Rebounds 1,1

Detroit 77 • 11-5, 4-1

		Total	3-Ptr		Re	boun	ds							
##	Player	FG-FGA	FG-FGA	FT-FTA	Off	Def	Tot	PF	TP	Α	ТО	Blk	Stl	Min
00	KEELING, Xavier f	4-6	0-2	7-10	1	2	3	3	15	3	1	0	2	30
15	KENNEDY, Thomas f	6-13	2-3	3-4	3	3	6	0	17	2	2	0	0	38
32	HOLMAN, Eli c	7-9	0-0	4-6	5	7	12	2	18	4	2	2	0	35
01	SIMON, Chase g	5-9	2-4	2-4	0	3	3	3	14	2	5	1	2	32
11	PAYNE, Woody g	1-2	0-0	1-2	0	1	1	1	3	3	4	0	4	33
03	LEE, Lamar	0-5	0-5	2-2	1	0	1	1	2	0	0	0	0	8
04	EATMON, Curtis	0-0	0-0	0-0	0	0	0	0	0	1	0	0	0	3
05	FOSTER, Donavan	2-4	2-2	0-0	1	0	1	1	6	0	0	0	0	8
24	STEPHENS, Eulis	0-2	0-1	0-0	1	0	1	0	0	0	0	0	0	5
30	BLUE, Eugene	1-1	0-0	0-0	0	2	2	0	2	0	0	1	0	8
	Team				0	1	1							
	Totals	26-51	6-17	19-28	12	19	31	11	77	15	14	4	8	200

FG % 1st Half: 8-23 34.8% 64.3% 2nd half: 18-28 Game: 26-51 51.0% 3FG % 1st Half: 1-6 16.7% 2nd half: 5-11 45.5% Game: 6-17 35.3% FT % 1st Half: 7-11 63.6% 2nd half: 12-17 70.6% Game: 19-28 67.9%

Deadball Rebounds 3

Officials: Lamar Simpson, Lamont Simpson, Terry Wymer

Technical fouls: Valparaiso-None. Detroit-None.

Attendance: 2277

Score by periods	1st	2nd	Total
Valparaiso	34	33	67
Detroit	24	53	77

	In	Off	2nd	Fast	
Points	Paint	T/O	Chance	Break	Bench
VALPO	34	9	14	11	9
DETROIT	36	21	14	15	10

Last FG - VALPO 2nd-00:13, DETROIT 2nd-01:11. Largest lead - VALPO by 10 1st-00:56, DETROIT by 13 2nd-00:27.

Score tied - 3 times. Lead changed - 6 times.

2009-2010 Valparaiso Men's Basketball Valparaiso Points-Rebounds-Assists (as of Jan 13, 2010) All games

				01	04	05	10	11	14	15
Opponent	Date	Score		ROGERS,MIC	JOHNSON,CO	WITT,CAMER	MCPHERSON,	SHELTON,NI	LITTLE,HOW	BUGGS,ERIK
at Ball State	11/13/09	78-88	L	6-2-1	21-9-0	0-1-1	11-3-6	DNP	10-3-0	0-0-1
at #6/4 North Carolina	11/15/09	77-88	L	0-1-2	7-5-4	0-1-4	20-2-0	DNP	2-4-0	0-0-0
IU-SOUTH BEND	11/19/09	78-56	W	4-6-0	16-12-1	0-0-0	25-1-2	0-0-0	11-4-2	5-2-3
at #2/2 Michigan State	11/22/09	60-90	L	4-4-1	16-2-1	0-0-0	9-2-3	2-0-0	2-6-3	DNP
at Georgia Southern	11/27/09	97-89	W	7-1-0	14-5-2	2-1-1	10-3-6	DNP	6-4-4	0-0-2
vs Troy	11/28/09	64-80	L	0-0-0	11-8-0	6-3-2	6-1-3	0-0-0	2-2-0	2-2-4
vs Arkansas-Fort Smith	11/29/09	86-74	W	9-1-1	26-9-2	2-0-0	18-2-4	DNP	10-5-3	3-3-3
at #23/20 Butler	12/05/09	67-84	L	12-2-2	17-5-2	DNP	6-2-3	DNP	14-2-3	DNP
at #5/5 Purdue	12/09/09	62-86	L	7-2-1	11-4-2	0-2-0	4-0-1	0-0-0	1-3-0	DNP
TOLEDO	12/12/09	81-49	W	9-3-1	15-9-1	2-2-1	15-1-3	0-0-1	5-3-0	DNP
CONCORDIA (WIS.)	12/19/09	83-57	W	11-5-3	20-5-1	2-2-0	8-5-1	0-1-0	2-6-5	DNP
at IPFW	12/22/09	72-75	L	2-1-0	22-8-0	0-1-0	8-1-2	DNP	5-7-0	DNP
at Akron	12/27/09	57-77	L	1-1-1	11-2-0	0-1-0	8-2-0	0-0-0	6-4-2	DNP
MILWAUKEE	12/31/09	55-54	W	8-2-1	5-5-0	2-5-0	3-0-3	DNP	2-4-0	DNP
GREEN BAY	01/02/10	58-64	L	3-1-1	14-3-0	4-4-0	7-1-4	DNP	10-5-1	DNP
at Detroit	01/08/10	67-77	L	5-3-1	31-5-2	DNP	2-0-1	DNP	6-7-2	DNP
at Wright State	01/10/10	57-59	L	12-1-0	17-9-1	0-1-0	7-1-1	DNP	2-3-1	DNP
				20	23	32	33	42	45	
Opponent	Date	Score		KURTH,TOMM	KENNEY,MAT	WOOD,BRAND	HALVORSEN,	MILOSEVIC,	BROEKHOFF,	-
at Ball State	11/13/09	78-88	L	0-1-5	2-2-2	25-5-2	0-0-0	DNP	3-0-0	
at #6/4 North Carolina	11/15/09	77-88	L	3-0-0	8-3-3	30-1-0	DNP	0-0-0	7-1-1	
IU-SOUTH BEND	11/19/09	78-56	W	3-1-0	0-2-1	12-3-0	2-0-0	0-1-2	0-2-2	
at #2/2 Michigan State	11/22/09	60-90	L	0-1-1	0-2-2	24-2-0	0-2-0	0-1-0	3-1-1	
at Georgia Southern	11/27/09	97-89	W	0-0-0	2-1-2	39-9-3	DNP	3-2-1	14-5-2	
vs Troy	11/28/09	64-80	L	0-2-2	11-0-2	19-4-0	1-0-2	4-3-0	2-2-1	
vs Arkansas-Fort Smith	11/29/09	86-74	W	DNP	2-3-7	12-7-3	DNP	2-1-0	2-1-1	
at #23/20 Butler	12/05/09	67-84	L	6-1-2	3-1-0	7-1-2	0-0-0	0-2-0	2-2-0	
at #5/5 Purdue	12/09/09	62-86	L	3-0-2	9-3-2	21-9-1	1-2-0	0-0-0	5-2-0	
TOLEDO	12/12/09	81-49	W	4-4-2	5-3-2	13-5-6	4-0-1	0-1-0	9-2-0	
CONCORDIA (WIS.)	12/19/09	83-57	W	0-3-4	0-1-4	21-6-6	0-2-2	2-0-0	17-8-1	
at IPFW	12/22/09	72-75	L	3-6-1	2-2-1	23-6-1	DNP	DNP	7-2-4	
at Akron	12/27/09	57-77	L	0-1-0	7-1-1	18-5-0	1-0-0	DNP	5-1-1	
MILWAUKEE	12/31/09	55-54	W	0-2-2	10-2-2	22-5-2	DNP	DNP	3-0-0	
GREEN BAY	01/02/10	58-64	L	2-1-1	0-0-2	18-8-1	DNP	DNP	0-3-0	
at Datuait										
at Detroit	01/08/10	67-77	L	3-4-1	5-2-4	13-2-3	DNP	2-0-0	0-2-0	